Christoph Baur <c.baur@tum.de> Supervised by Benjamin Busam Predicting depth, surface normals and semantic labels with a common multi-scale convolutional architecture

by David Eigen and Rob Fergus (arXiv 2014)



## Agenda

- 1. Introduction and Motivation
- 2. Related Work
- 3. Contribution
  - A. Architecture
  - B. Predicting Depth
  - C. Predicting Surface Normals
  - D. Semantic Labeling of RGB-D Data
  - E. Training
  - F. Experiments & Performance Comparison
- 4. ICCV 2015
- 5. Conclusion





**1. Introduction and Motivation** 

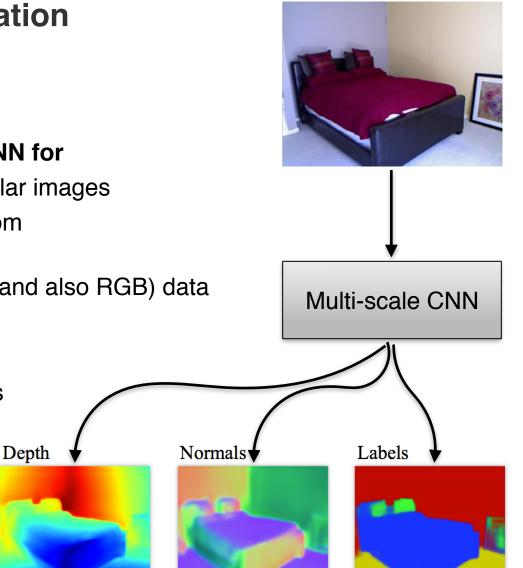
#### What the authors propose:

#### A single, multi-scale, generic CNN for

- Depth Prediction from monocular images
- Surface Normals Prediction from monocular images
- · Semantic Labeling of RGB-D (and also RGB) data

#### Which

- · requires only tiny modifications
- operates in realtime (30hz on a GPU)
- set the state-of-the-art in all of the above disciplines



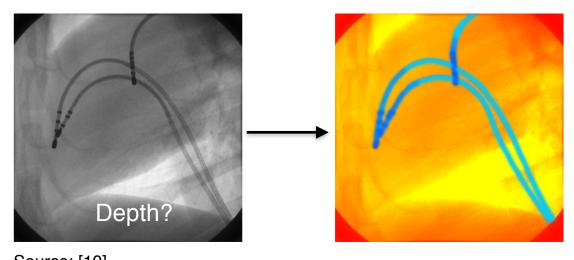


**1. Introduction and Motivation** 

## Why inferring 3D scene information on single RGB data:

- many low cost sensors available
- · generate a prior for other algorithms
- e.g. Human Pose Estimation, Robot Navigation, 3D Scene Reconstruction, Defocusing, Scene Understanding

#### Medical Example Depth Prediction in X-ray images

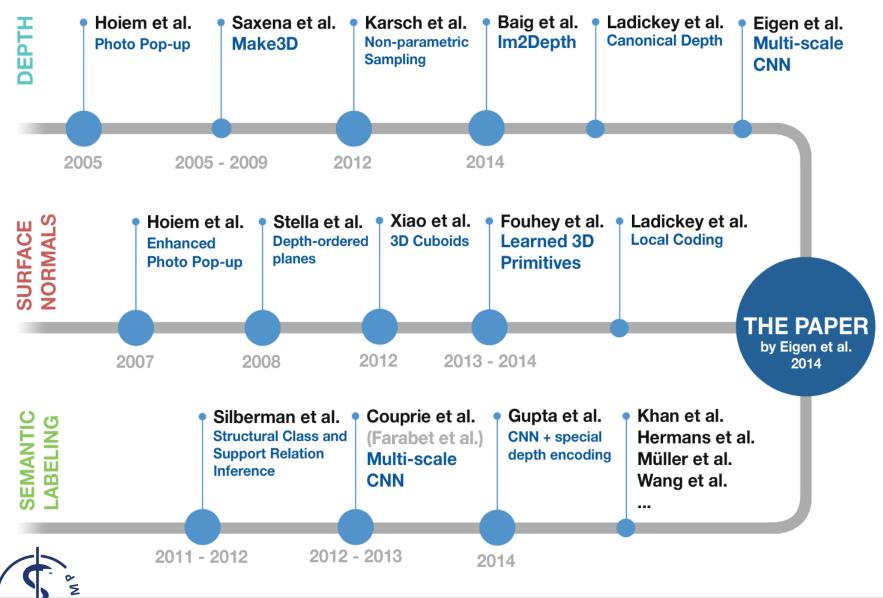




4

**Computer Aided Medical Procedures** 

## 2. Related Work



# 3. Contribution

- Architecture

## Scale 1:

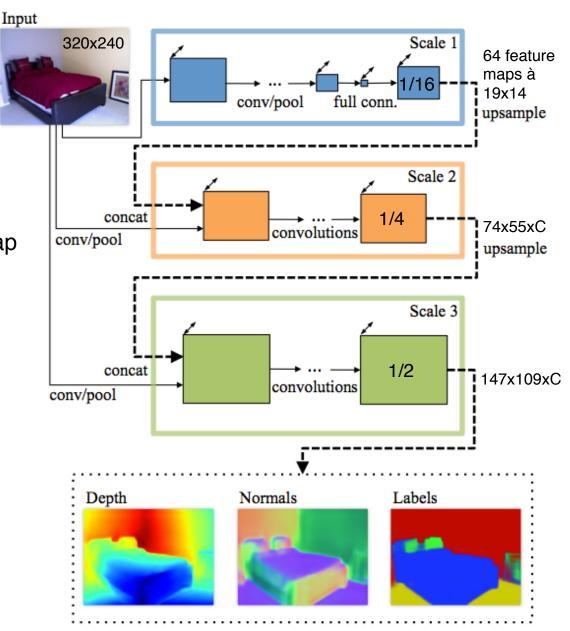
- extract features from the entire image
- obtain 19x14x64 feature map

#### Scale 2:

- mid-level predictions
- concat feature maps from scale 1 with scale 2 convolution+pooling output
- do more convolutions

## Scale 3:

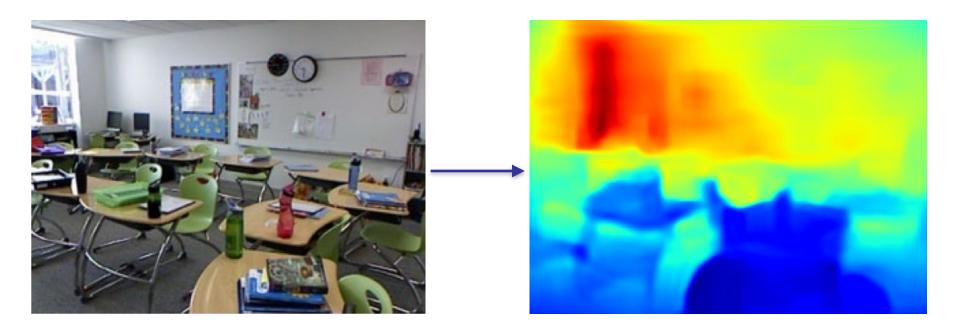
- similar to scale 2
- but even finer stride for convolution+pooling





## 3. Contribution - Predicting Depth

Goal: Predict absolute depth at each pixel





## 3. Contribution - Predicting Depth

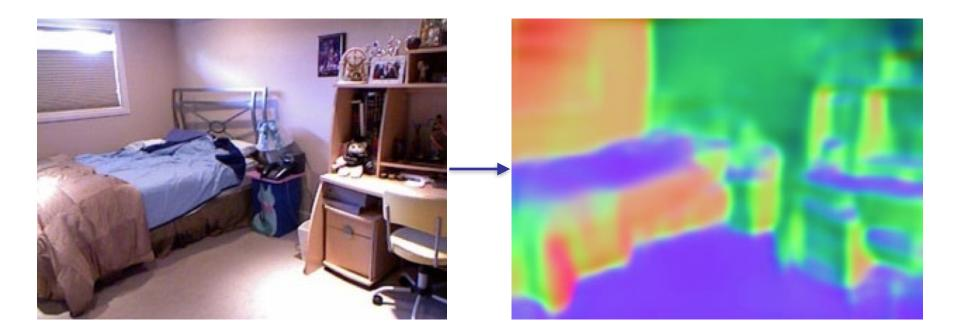
Loss Function:

 $D = \log(\text{predicted depth map})$  $D^* = \log(\text{groundtruth depth map})$  $d = D - D^* = log(\frac{\text{predicted depth map}}{\text{groundtruth depth map}})$  $L_{depth}(D, D^*) = \frac{1}{n} \sum_{i} d_i^2 - \frac{1}{2n^2} (\sum_{i} d_i)^2 + \frac{1}{n} \sum_{i} [(\nabla_x d_i)^2 + (\nabla_y d_i)^2]$  $-\frac{1}{2n^2}\sum_i d_i^2 - \frac{1}{n^2}\sum_{i\neq j} d_i d_j$ **Spatial Consistency I2-Error** 2nd-Order Scale Consistency 12



## **3. Contribution - Predicting Surface Normals**

Goal: Predict x,y,z components of the surface normal vector at each pixel





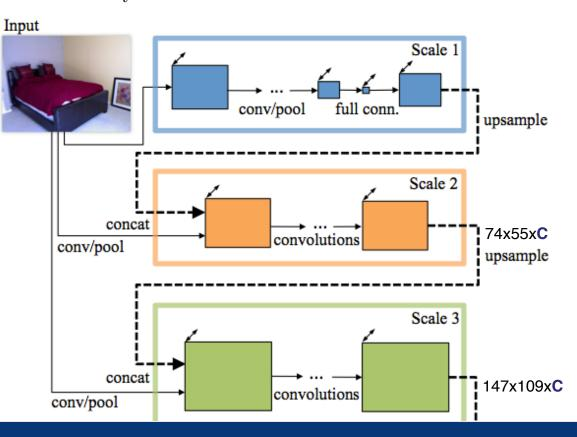
## 3. Contribution - Predicting Surface Normals

Loss Function: Dot product of predicted and ground truth normal

$$L_{normals}(N, N^*) = -\frac{1}{n} \sum_{i} N_i \cdot N_i^* = -\frac{1}{n} N \cdot N^*$$

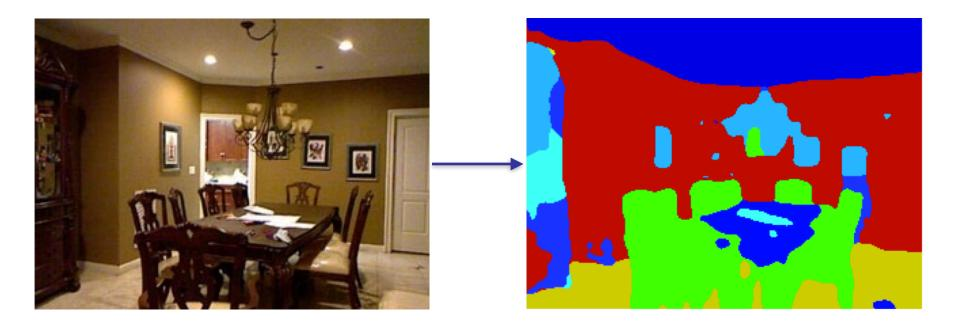
Modification:

• #Channels = 3



## 3. Contribution - Predicting Semantic Labels in RGB-D data

Goal: Predict class label at each pixel





## 3. Contribution - Predicting Semantic Labels in RGB-D data

Loss Function: Cross-entropy loss

$$L_{semantic}(C, C^*) = -\frac{1}{n} \sum_{i} C_i^* \log(C_i)$$
$$C_i = \frac{\exp(z_i)}{\sum_{c} \exp(z_{i,c})}$$

#### Modification:

- #Channels = #Classes
- Scale 2 and 3:
  - Use RGB, Depth and computed Normals as input
  - Enforce Independence of input types: Convolve each input type separately with a different set of 32x9x9 filters
- Concat resulting 3 feature sets with up sampled output from previous scale network



## 3. Contribution - Training

#### Data:

- NYUDepth v2[2] & SiftFlow datasets[3]
- Standard augmentation: random scaling, translation, flips etc...

#### Init:

- ImageNet trained weights for convolutional layers of scale 1
- random weights for fully connected layers and all layers of the other scales

#### Phase 1:

- Attach Loss-function to Scale 2 (Scale 1 simply yields feature maps)
- Jointly train Scale 1 and 2 on 5M samples

#### Phase 2:

- Fix params of Scale 1 and 2
- Attach Loss-function to Scale 3
- Train weights of Scale 3 also on 5M samples



## 3. Contribution - Experiments & Performance Comparison

#### Depth prediction on NYUDepth v2 [2]

Metric	Karsch <sub>[4]</sub>	Baig <sub>[5]</sub>	EigenDepth <sub>[6]</sub>	This	
RMSE	1.2	1.0	0.877	0.753	Less is better

#### Surface Normal prediction on NYUDepth v2

Metric	Ladickey[7]	Fouhey 1[8]	Fouhey 2[9]	This	
Mean Angle Distance	32.5	34.2	35.1	23.1	Less is better
Median Angle Distance	22.3	30.0	19.2	15.1	Less is better
% Within 11.25° Degrees	27.4	18.5	37.6	39.4	More is better

Comparing to ground truth generated as described by Fouhey 1's method



## 3. Contribution - Experiments & Performance Comparison

#### Semantic Labeling on NYUDepth v2 (4, 13 and 40 classes)


<i>Metric</i> Pixel Accuracy	Couprie[11]	Khan[12]	Gupta 13[13]	Gupta 14[14]	This	
4 classes	64.5	69.2	78.0	-	80.6	More is better
13 classes	52.4	58.3	-	-	70.5	More is better
40 classes	-	-	59.1	60.3	62.9	More is better

#### Semantic Labeling on the SiftFlow Dataset (33 classes) [3]

Metric	Farabet 1[15]	Farabet 2[15]	Tighe[16]	This 1	This 2	
Pixel Accuracy	78.5	74.2	78.6	84.0	81.6	More is better
Per-Class Accuracy	29.6	46.0	39.2	42.0	48.2	More is better

\*This 2: class balanced model, This 1: regular class distribution model







## 3. Contribution - Experiments & Performance Comparison

#### Contribution of scales:

- · progressive improvements if scales are added
- largest single contribution:
  - depth and normals: Scale 1
  - semantic labels: Scale 2 (because of depth & normals input)

#### Importance of depth and normals for semantic labeling

- Scale 2 with RGB only: baseline
- Scale 1+2 with RGB only: +
  - Scale 2 with RGB + predicted depth/normals: +
- Scale 1+2 with RGB + predicted depth/normals: +
  - Scale 2 with RGB + ground truth depth/normals: ++++
  - Scale 1+2 with RGB + ground truth depth/normals: +++++



## 4. ICCV 2015

#### Eigen and Fergus submit refined work to ICCV 2015 [18]

#### **Changes:**

- Further improvement: 15% gain in depth prediction
- Increased receptive field size of the scale 1 CNN
- Initialized weights of convolutional layers from VGG-Net[17]
- Also evaluated on the Pascal VOC<sup>[18]</sup> dataset
- Combined Depth and Normals: Share Scale 1 (x1.6 speed-up)



## 5. Conclusion

#### A single, multi-scale, generic CNN architecture which

- · sets the state-of-the-art in 3 different tasks
- probably suited for other tasks as well
- realtime (30Hz) on a GPU!
- requires no pre- or post processing (no segmentation!)
- End-to-end training and prediction

#### **Future work**

- Use sparsely labeled data for faster training
- · Could also be applied to other tasks such as instance labeling
- I believe it could be applied to depth prediction on X-ray images



#### References

[1] Eigen, David, and Rob Fergus. "Predicting depth, surface normals and semantic labels with a common multi-scale convolutional architecture." arXiv preprint arXiv:1411.4734 (2014).

[2] Silberman, Nathan, et al. "Indoor segmentation and support inference from RGBD images." Computer Vision–ECCV 2012. Springer Berlin Heidelberg, 2012. 746-760.

[3] Liu, Ce, et al. "Sift flow: Dense correspondence across different scenes." Computer Vision–ECCV 2008. Springer Berlin Heidelberg, 2008. 28-42.

[4] Karsch, Kevin, Ce Liu, and Sing Bing Kang. "Depth extraction from video using non-parametric sampling." Computer Vision–ECCV 2012. Springer Berlin Heidelberg, 2012. 775-788.

[5] Baig, Mohammad Haris, et al. "Im2depth: Scalable exemplar based depth transfer." Applications of Computer Vision (WACV), 2014 IEEE Winter Conference on. IEEE, 2014.

[6] Eigen, David, Christian Puhrsch, and Rob Fergus. "Depth map prediction from a single image using a multi-scale deep network." Advances in Neural Information Processing Systems. 2014.

[7] L'ubor Ladický, Bernhard Zeisl, and Marc Pollefeys. "Discriminatively Trained Dense Surface Normal Estimation."

[8] Fouhey, David F., Arpan Gupta, and Martial Hebert. "Data-driven 3D primitives for single image understanding." Computer Vision (ICCV), 2013 IEEE International Conference on. IEEE, 2013.

[9] Fouhey, David Ford, Abhinav Gupta, and Martial Hebert. "Unfolding an indoor origami world." Computer Vision–ECCV 2014. Springer International Publishing, 2014. 687-702.

[10] Milletari, Fausto, Nassir Navab, and Pascal Fallavollita. "Automatic detection of multiple and overlapping EP catheters in fluoroscopic sequences." Medical Image Computing and Computer-Assisted Intervention–MICCAI 2013. Springer Berlin Heidelberg, 2013. 371-379.



## **References (Continued)**

[11] Couprie, Camille, et al. "Indoor semantic segmentation using depth information." arXiv preprint arXiv: 1301.3572 (2013).

[12] Khan, Salman Hameed, et al. "Geometry driven semantic labeling of indoor scenes." Computer Vision–ECCV 2014. Springer International Publishing, 2014. 679-694.

[13] Gupta, Swastik, Pablo Arbelaez, and Jagannath Malik. "Perceptual organization and recognition of indoor scenes from RGB-D images." Computer Vision and Pattern Recognition (CVPR), 2013 IEEE Conference on. IEEE, 2013.

[14] Gupta, Saurabh, et al. "Learning rich features from RGB-D images for object detection and segmentation." Computer Vision–ECCV 2014. Springer International Publishing, 2014. 345-360. [15] Farabet, Clement, et al. "Scene parsing with multiscale feature learning, purity trees, and optimal covers." arXiv preprint arXiv:1202.2160 (2012).

[16] Tighe, Joseph, and Svetlana Lazebnik. "Finding things: Image parsing with regions and per-exemplar detectors." Computer Vision and Pattern Recognition (CVPR), 2013 IEEE Conference on. IEEE, 2013. [17] Simonyan, Karen, and Andrew Zisserman. "Very deep convolutional networks for large-scale image recognition." arXiv preprint arXiv:1409.1556 (2014).

[18] Everingham, Mark, et al. "The pascal visual object classes challenge: A retrospective." International Journal of Computer Vision 111.1 (2014): 98-136.



# Thanks for your attention!

## **Any Questions?**



**Computer Aided Medical Procedures** 

## **Appendix: Depth Prediction Loss Function**

Formulation in the NIPS (two-scale architecture) paper

$$L_{depth}(D, D^*) = \frac{1}{2n} \sum_{i} [d_i - \frac{1}{n} \sum_{i} (d_i)]^2$$

Average Depth Error

leads to (my calculus):

$$= \frac{1}{2n} \sum_{i} d_i^2 - \frac{1}{n^2} \sum_{i,j} (d_i d_j) + \frac{1}{2n^2} (\sum_{i} d_i)^2$$

leads to (their calculus):

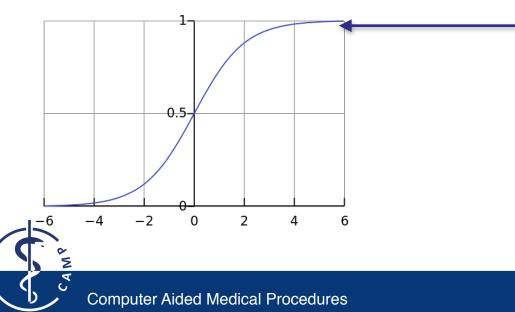
$$= rac{1}{n}\sum_{i}d_{i}^{2}-rac{1}{n^{2}}\sum_{i,j}d_{i}d_{j} = rac{1}{n}\sum_{i}d_{i}^{2}-rac{1}{n^{2}}\left(\sum_{i}d_{i}
ight)^{2}$$



## **Appendix: Cross Entropy**

#### **Cross Entropy**

- Consider the Mean Squared Error:
- Minimizing the MSE is the MLE of a (multivariate) normal distribution
- But is the output of the Softmax activation normally distributed?
- Probably not! Look at those exponentials everywhere!
- Cross Entropy is a better choice for sigmoid activations!
- It introduces no learning slowdown!



Gradient of a sigmoid vanishes near 1 or 0 —> Slow learning!

Using Cross-Entropy, this is not the case

## **Appendix: Training - Phase 2 Remarks**

#### At Scale 3:

- don't train on entire images as it is computationally heavy
- instead, use random crops of size 74x55 of up sampled scale 2 output concatenated with actual scale 3 input
- x3 speed-up!



#### Appendix: Jaccard Index, Frequency-Weighted Average Jaccard Index

• Measure overlap between predictions and ground truth:

$$J(\text{predictions, ground truth}) = \frac{|\text{predictions} \cap \text{ground truth}|}{|\text{predictions} \cup \text{ground truth}|}$$

Example: label predictions = {chair, bed, sofa}, ground truth = {chair, bed, sofa, tv}

$$J(...) = \frac{3}{4}$$

 Frequency Weighted: Average of the Jaccard-index of each class, where each index contributes to the average by the amount of pixels it comprises relative to all pixels

