Subjective Evaluation of a Semi-Automatic Optical See-Through Head-Mounted Display Calibration Technique

Kenneth Moser

Mississippi State University

Yuta Itoh Technical University of Munich Kohei Oshima Nara Institute of Science & Technology

J. Edward Swan II Mississippi State University



Gudrun Klinker Technical University of Munich



Christian Sandor Nara Institute of Science & Technology

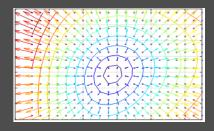


March 26, 2015

Summary of our 3 talks

1. Better <u>HMD</u> model








2. Better <u>Eye</u> localization





By Alex

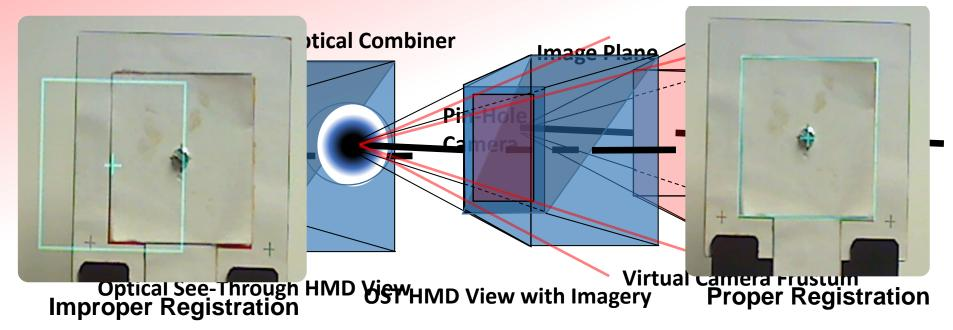
3. Formal <u>User</u> study

Ø




OST-HMD Calibration





OST-HMD Calibration

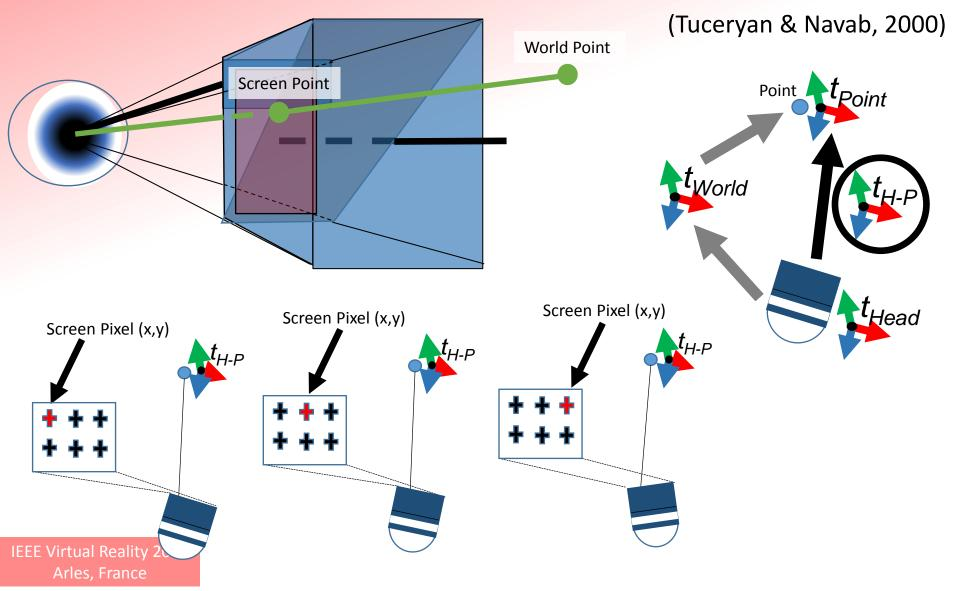
Video Taken Through Camera Set Within The Display



Less Accurate Registration

More Accurate Registration

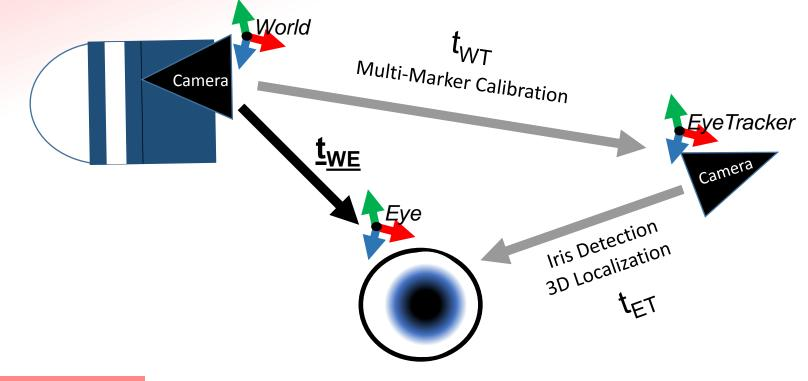
Single Point Active Alignment Method (SPAAM)






Interaction Free Display Calibration (INDICA) (Itoh & Klinker, 2014)

Recycled INDICA: Updates Calibration Matrix With Eye Location



Interaction Free Display Calibration (INDICA) (Itoh & Klinker, 2014)

Eye Center Locations Determined Through Limbus Detection



Swirski, 2012

Nitschke, 2013

Calibration Methods Evaluated

• SPAAM:


20 screen - world alignments taken over 1.5m – 3.0m distance to world point


- Degraded SPAAM: reuse of SPAAM result HMD removed and replaced
- Recycled INDICA:

Reuse intrinsic values from SPAAM calibration Combine updated Eye Position for final result

Subjective Evaluation Metrics

perceived location error





Virtual Objects in RED

Subjective Evaluation Metrics

quality of registration with perceived location


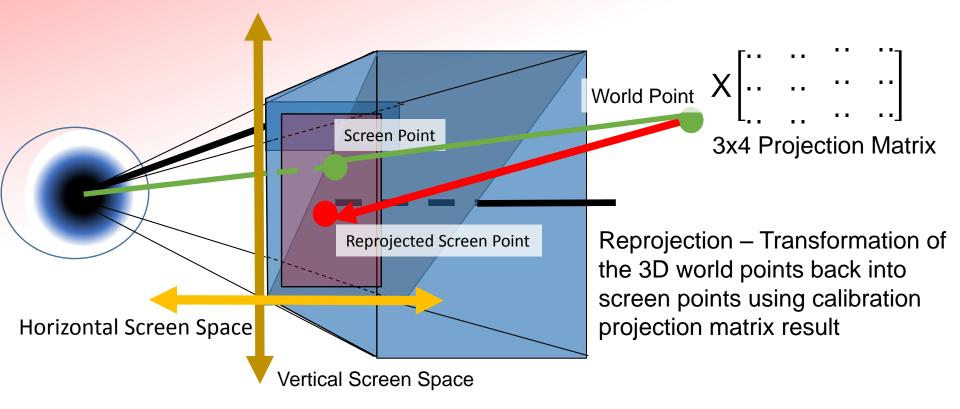


diagram provided to subject before start of each trial set

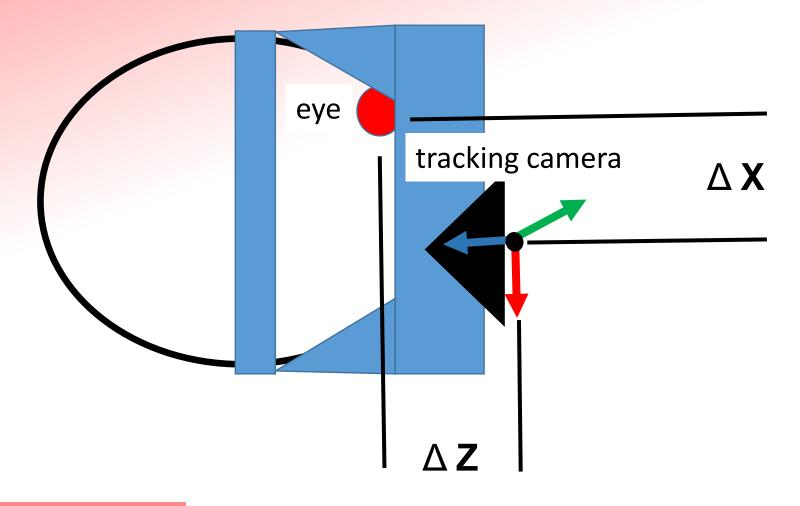
Quantitative Evaluation Metrics

variance of SPAAM alignment point reprojection



Quantitative Evaluation Metrics

variance in eye location estimates



System Hardware

NVIS ST50 1280 x 1024 per eye HFOV 40° / VFOV 32 °

Left Eye (Monocular)



Right Eye Piece (Covered)

System Hardware



Logitech QuickCam Pro USB 2.0 Interface Auto-Focus Disabled

World Tracking (head) 640 x 360 30fps

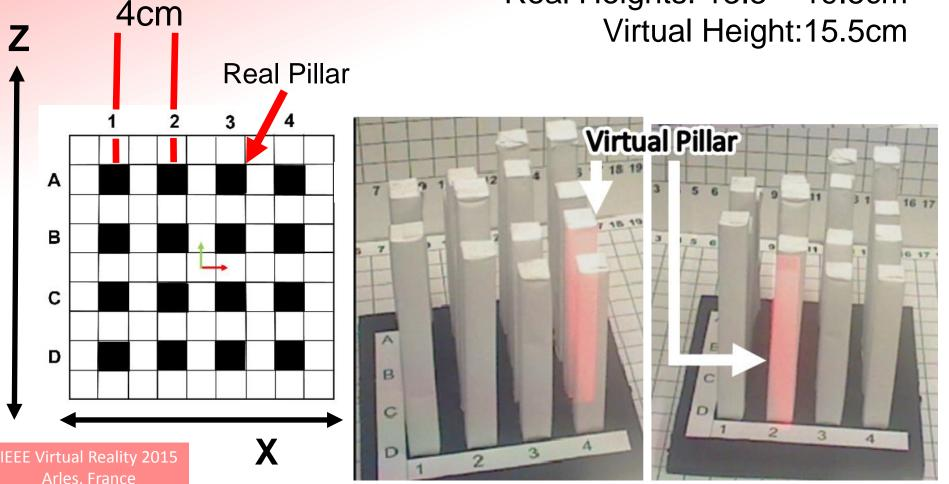
Eye Localization (left eye) 1280 x 720 (still images)



Pillar Evaluation Tasks

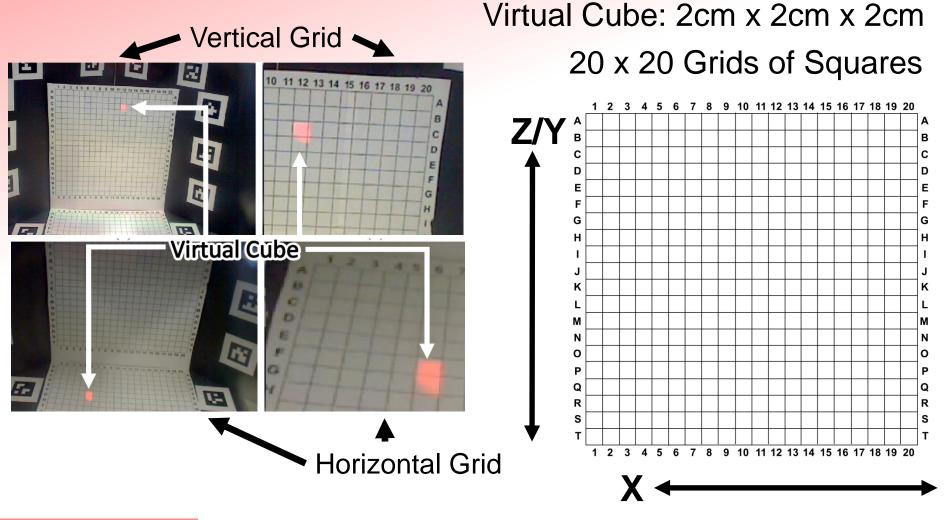
verbally state location and registration quality

4 x 4 Grid of Pillars – 4cm spacing Real Heights: 13.5 – 19.5cm Virtual Height:15.5cm




Cube Evaluation Tasks

verbally state location and registration quality



System Hardware

Within-Subjects Design 13 Subjects (6 male / 7 female) 22 – 26 years of age No prior experience with HMD's



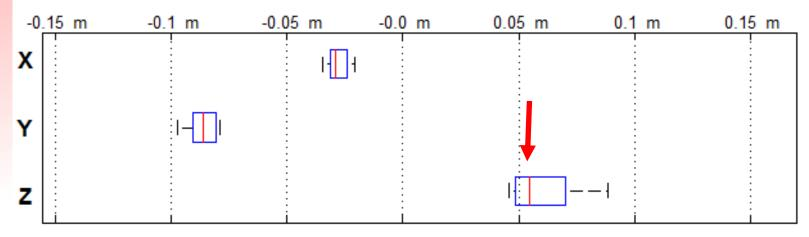
Tracking Performed by Ubitrack Huber et al., 2007



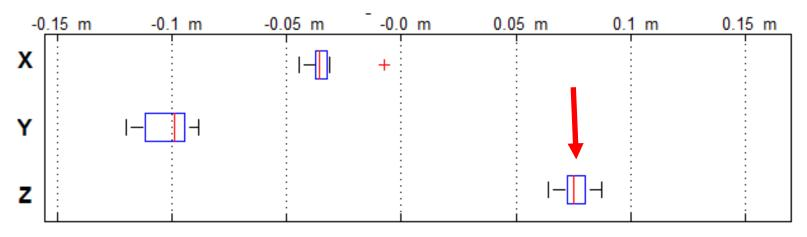
Quantitative Result – Eye Location Estimation

SPAAM Extrinsic Parameters derived through QR Decomposition

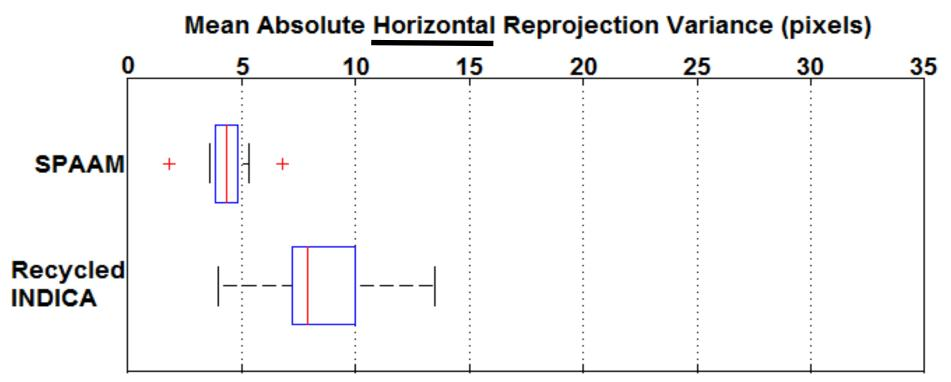
SPAAM - Extrinsic Eye Pose Estimates (All Subjects)

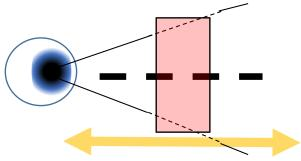


Recycled INDICA - Eye Pose Estimates (All Subjects)



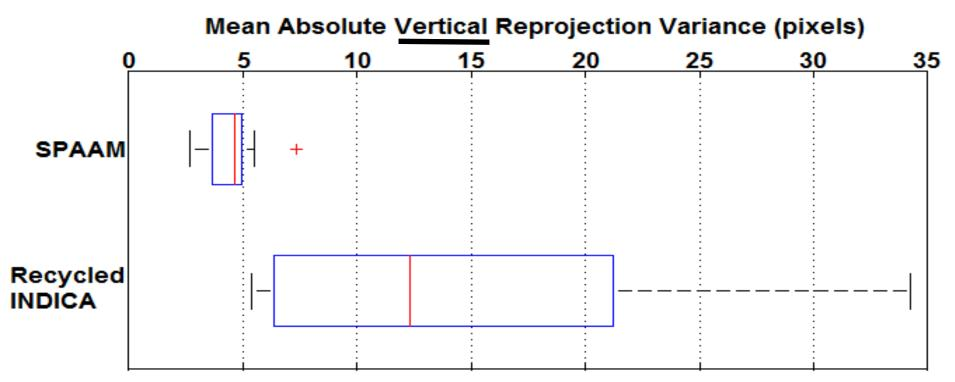
Quantitative Result – Reprojection Variance

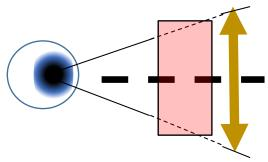




Horizontal Screen Space

Quantitative Result – Reprojection Variance





Vertical Screen Space

Subjective Result – Location Error


Difference in cm between perceived and actual location

0: No error (perfect registration)

- **+Y:** Virtual perceived above
- Y: Virtual perceived below

+X: Virtual perceived to the right
-X: Virtual perceived to the left

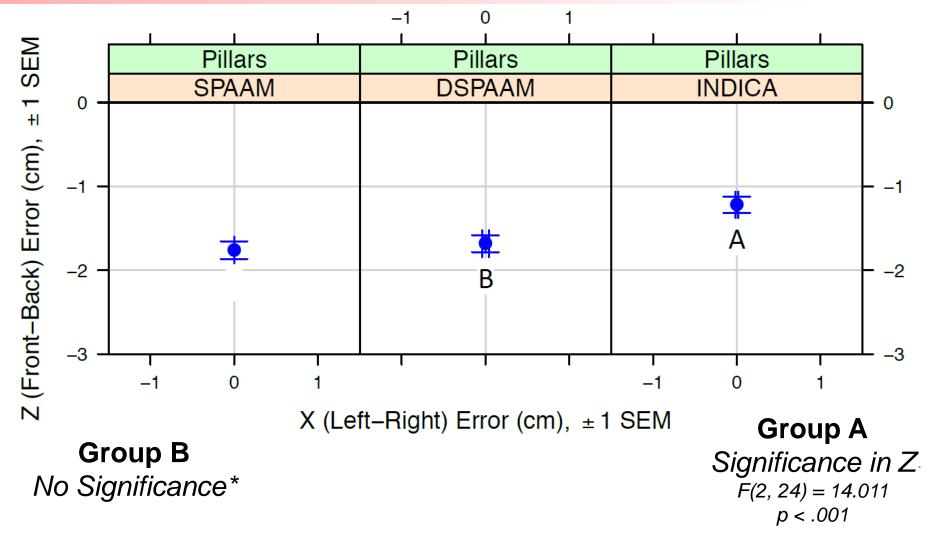
+Z: Virtual perceived further-Z: Virtual perceived closer



Arles, France

Subjective Result: Location Error – Pillars

Difference Between Perceived & Actual Location

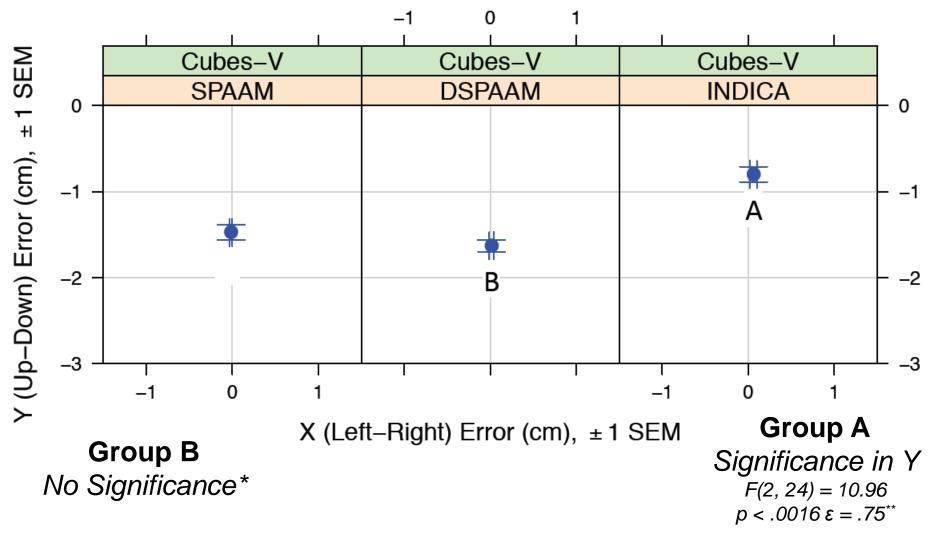


IEEE Virtual Reality 2015 Arles, France

* $p \le 0.05$ Ryan REGWQ post-hoc homogeneous subset test

Subjective Result: Location Error – Cubes Vertical Grid

Difference Between Perceived & Actual Location

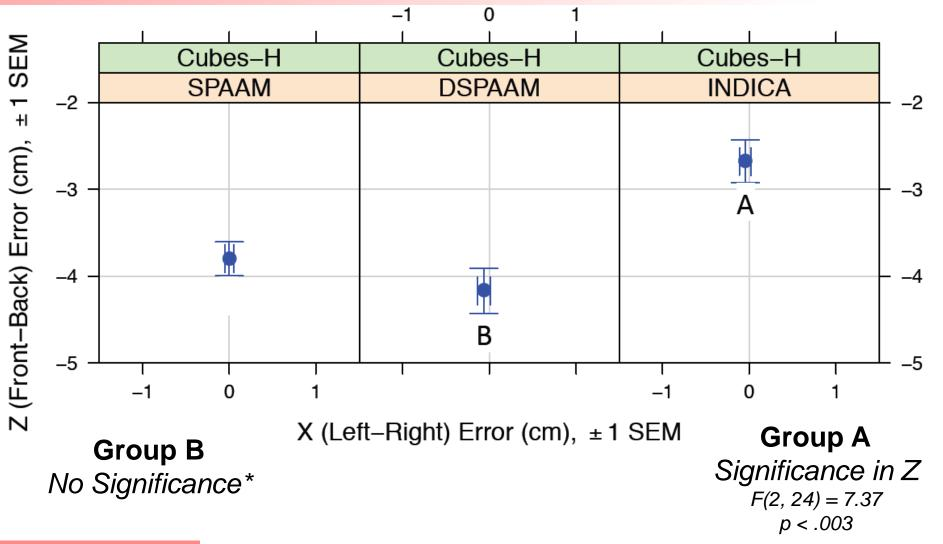


IEEE Virtual Reality 2015 Arles, France * p ≤ 0.05 Ryan REGWQ post-hoc homogeneous subset test

**Mauchly's test indicated non-sphericity, p value adjusted by Huynh – Feldt $m\epsilon$

Subjective Result: Location Error – Cubes Horizontal Grid

Difference Between Perceived & Actual Location



IEEE Virtual Reality 2015 Arles, France

* $p \le 0.05$ Ryan REGWQ post-hoc homogeneous subset test

Subjective Result: Location Error

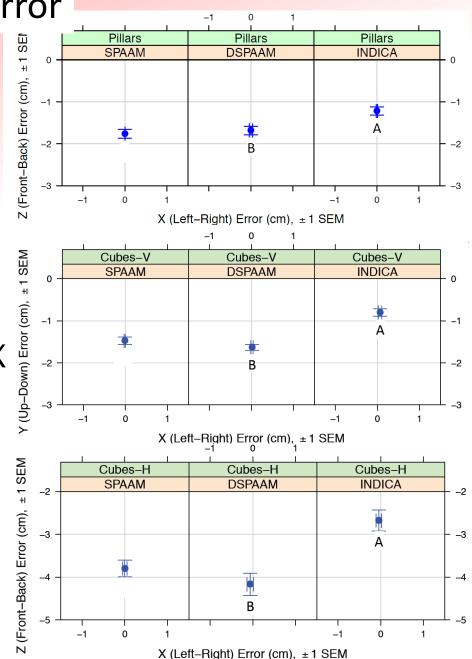
Quantitative Measures Not a Performance Prediction

No Difference SPAAM/DSPAAM

No Difference All Algorithms in X

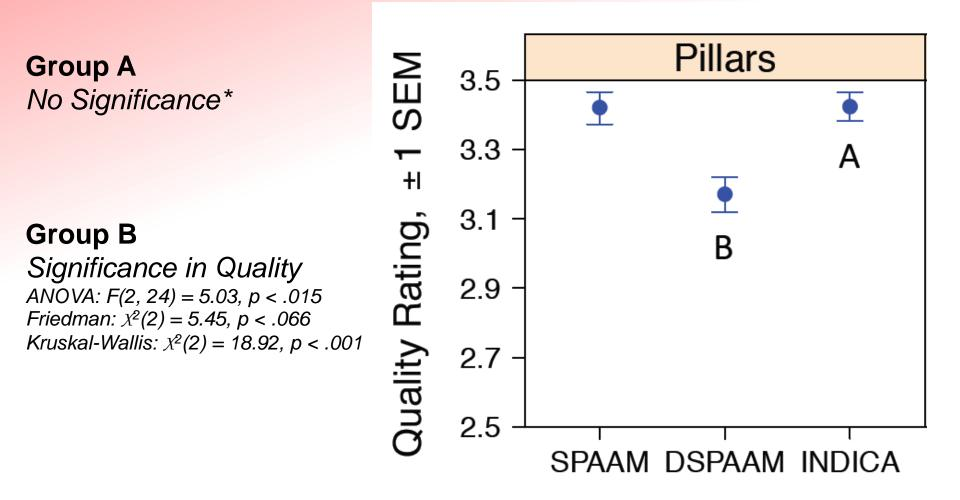
Highest Overall Error in Z

INDICA Significantly Better Y/Z



Subjective Result: Registration Quality – Pillars

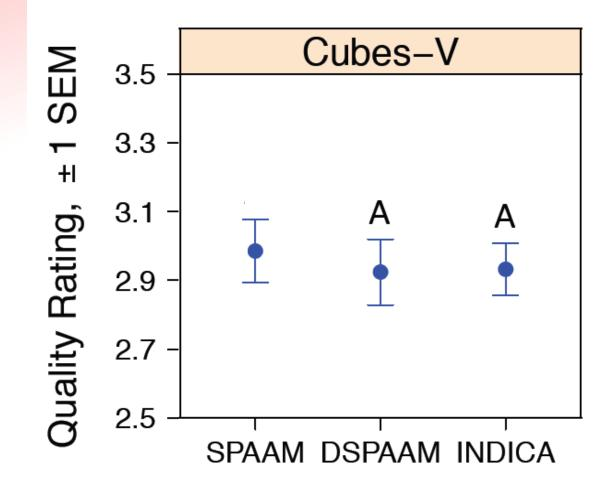
Registration Quality with Chosen Location



Subjective Result: Registration Quality – Cubes Vertical

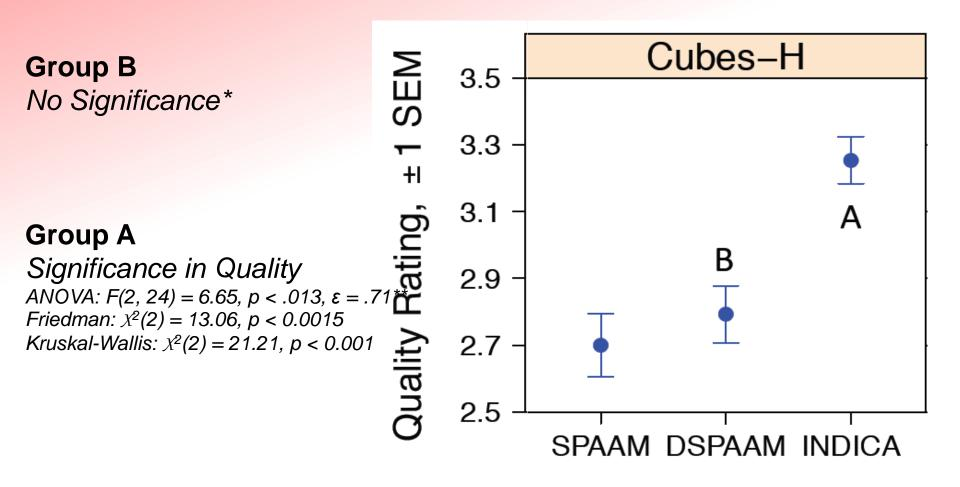
Registration Quality with Chosen Location

Group A No Significance* Friedman: $\chi^2(2) = .15$ Kruskal-Wallis: $\chi^2(2) = .98$



Subjective Result: Registration Quality – Cubes Horizontal

Registration Quality with Chosen Location

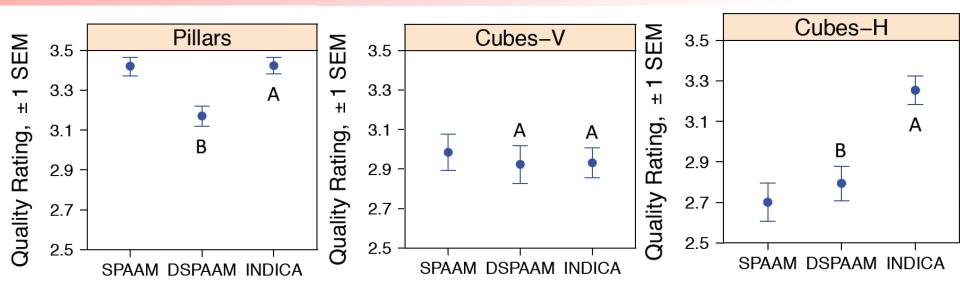


* $p \le 0.05$ Ryan REGWQ post-hoc homogeneous subset test

**Mauchly's test indicated non-sphericity, p value adjusted by Huynh – Feldt $\pmb{\varepsilon}$

Subjective Result: Registration Quality

Registration Quality with Chosen Location



Quality Values Match Performance Measures

INDICA Quality is Equal or Better Than SPAAM

INDICA Quality Significantly Better in Z

Why Apparent Disagreement in Quantitative & Subjective?

- Poor Eye Localization for INDICA?
 - Eye Location Values for INDICA Show Low Variance
 - Removal/Replacement of HMD Between Conditions
 - Reprojection Shows Closer to Actual Pixels Used in Alignment
 - INDICA Presumes a Simplistic HMD Model
- Why No Significant Performance Change in SPAAM/DSPAAM?
 - **HMD Specific Properties**
 - Fit on User's Head
 - **Exit Pupil Location**

Resolution of Task Not High Enough to Find Significance

Take Away

SPAAM / Degraded SPAAM – almost no difference

- Removal/Replacement little effect on accuracy
- Accuracy in X equal to INDICA
- Less favorable method (exit survey)

INDICA – Equal or Superior performance to SPAAM

- Significantly higher performance in Y/Z
- Significantly higher quality in Z
- Recycled INDICA requires SPAAM intrinsics
- Minimal requirement from user
- Less time to perform (user preferred)

Evaluation of Full INDICA

Remove induced error from SPAAM intrinsics (Full INDICA) Utilize more robust eye localization (Alex's presentation) Real time update of calibration (on-line)

Binocular Task

More relevant depth cue Verification of SPAAM Z error

Best VS Best

Comparison of best possible calibrations SPAAM/INDICA Removal of HMD distortion (Yuta's presentation) Improvements to SPAAM to reduce impact of user error

Special Thanks



Dr. Hirokazu Kato

Everyone at the Interactive Media Design Lab

All of the Anonymous Subjects



Dr. Goshiro Yamamoto

Support



NSF Awards: IIA-1414772, IIS-1320909, IIS-1018413





NASA Mississippi Space Grant Consortium Fellowship



IEEE Virtual Reality 2015 Arles, France European Union Seventh Framework PITN-GA-2012-316919-EDUSAFE

Take Away

SPAAM / Degraded SPAAM – almost no difference

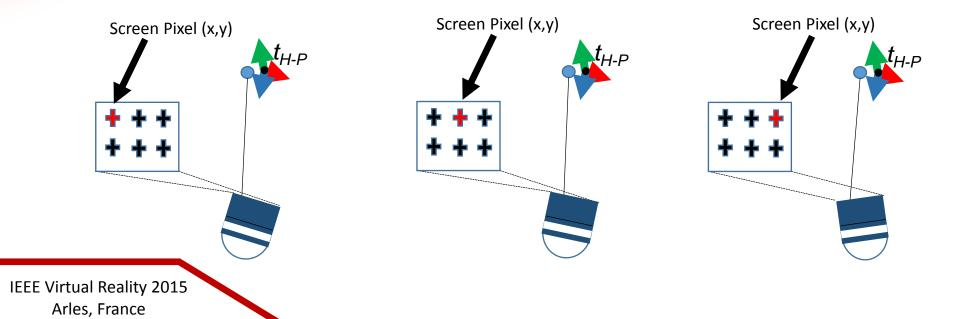
- Removal/Replacement little effect on accuracy
- Accuracy in X equal to INDICA
- Less favorable method (exit survey)

INDICA – Equal or Superior performance to SPAAM

- Significantly higher performance in Y/Z
- Significantly higher quality in Z
- Recycled INDICA requires SPAAM intrinsics
- Minimal requirement from user
- · Less time to perform (eye measures vs alignment)

Single Point Active Alignment Method (SPAAM)

(Tuceryan & Navab, 2000)

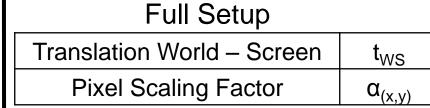


Interaction Free Display Calibration (INDICA)

(Itoh & klinker, 2014)

Recycled Setup

Intrinsic Calib. Params.	K _E
Translation World – Eye	t _{we}
Translation World – Screen	t _{ws}




Required for Both

Translation Eye -Tracker	t _{ET}
Rotation World – Screen	R _{ws}
Rotation World – Tracker	R _{WT}
Translation World – Tracker	t _{wT}

Registration Quality Comparison


Perceived VS Intended Location



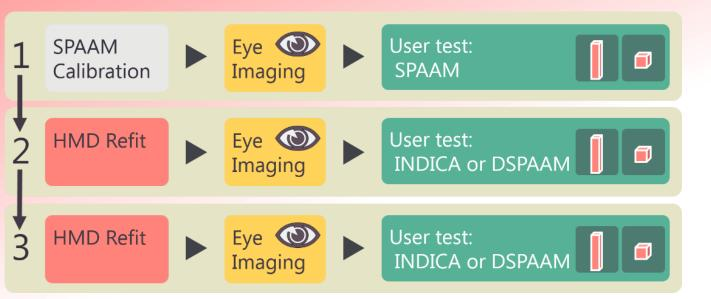
- SPAAM
 - Degraded SPAAM: Reuse of SPAAM result after HMD replacement
- Recycled INDICA: Reuse intrinsic values from SPAAM calibration

Evaluation Study

Degraded SPAAM & Recycled INDICA rely on values from SPAAM calibration



Evaluation Study

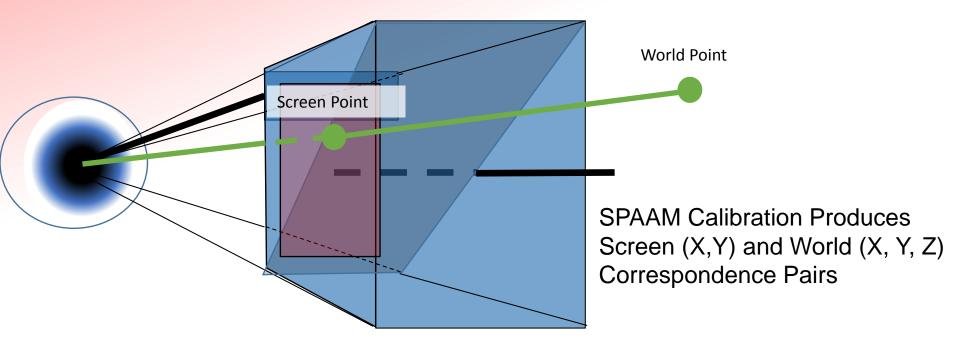


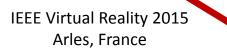
Within-Subjects Design 3 Alg. X 2 Tasks = 6 Conditions 16 Pillar Trials/20 Cube Trials per cond. 13 Subjects (6 male / 7 female)22 – 26 years of ageNo prior experience with HMD's

Order of D. SPAAM and R. INDICA, as well as Cube/Pillar task presentation, distributed such that no two subjects experienced the same sequence

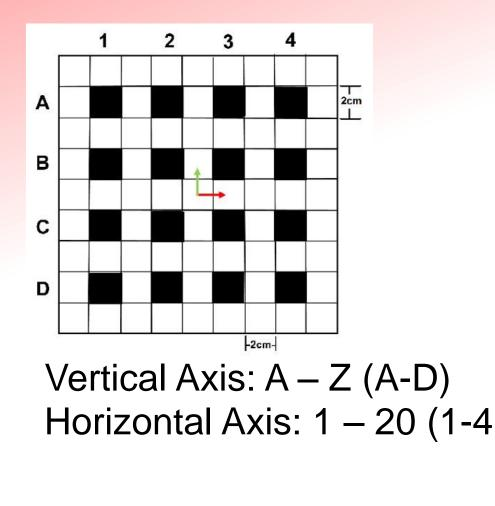
Experimental Results & Discussion

Quantitative Measures – Reprojection Estimates



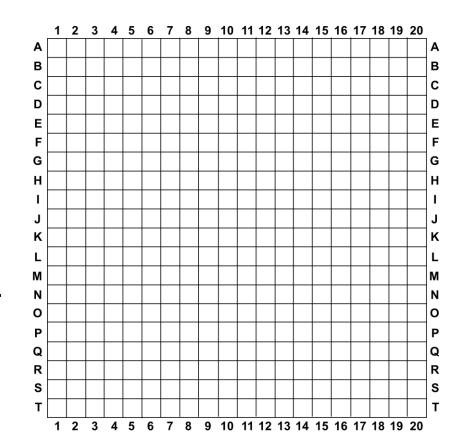


Evaluation Tasks



IEEE Virtual Reality 2015 Arles, France

Discrete 2Axis Grids Each Square 2cm x 2cm



Subjective Measures – Registration Quality

Verbal Response from Subject (1-4/5)

Normalized both scales (Pillars/Cubes) into 1-4

Quality values are <u>not</u> Likert scale data – provided images create reference for quality range

Statistical Analysis on Quality Data:

- ANOVA
- Friedman
 - $_{\odot}$ Less power compared to ANOVA
 - $_{\odot}$ Reduces number of considered data points
- Kruskal-Wallis
 - $_{\odot}$ More power compared to ANOVA
 - Does not consider within subject design

Performance Summary – Quantitative Measures

SPAAM – Extrinsic/Reprojection Values Match Previous Findings

- Extrinsics show Higher variance along Z axis
- Low reprojection variance
 SPAAM result closely reproduces SPAAM alignments

INDICA – Stable Eye Estimates / High Reprojection Variance.

- Manual Limbus Detection Required for best estimates
- Eye position in Z more consistent
- Higher reprojection variance Reprojection not indication of result quality INDICA reprojection shows actual pixel used (?)