

Augmented Chemical Reactions

Patrick Maier, Markus Tönnis, Prof. Gudrun Klinker Fachgebiet Augmented Reality Department of Computer Science Technische Universität München



Overview

- 1. Augmented Reality
- 2. Augmented Chemical Reactions
- 3. Help in Education / Science
- 4. Dynamic Spatial Deformation
- 5. Future Work



Augmented Reality Technique


- Combines Reality + Virtual Objects
- Interactive in real-time
- Registered in 3 Dimensions






Augmented Reality - Technology

- Manipulation of real objects (markers)
- Webcam takes picture of the markers
- Calculating the position and orientation of the markers
- Augment the picture with virtual objects










Augmented Chemical Reactions


Augmented Reality for Chemistry


- Help to understand
- Help to design molecules

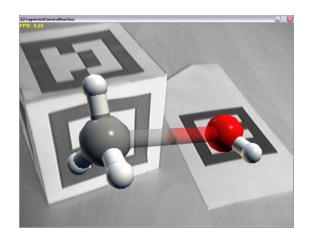
Because

- Inspect molecules intuitively
- Show the dynamics
- Tangible molecules/reactions









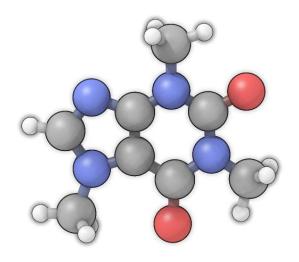


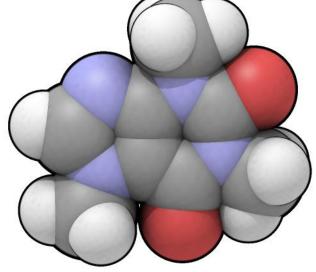
Help to understand chemistry

Help to understand:

- Educational help
- Improve 3D understanding of molecules
- Inspect molecules in an intuitive way

$$CH_3$$
 N
 N
 N
 CH_3
 CH_3
 CH_3






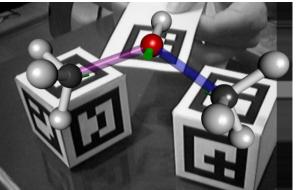
Caffeine: C₈H₁₀N₄O₂



New in this topic:

- Dynamic behavior between molecules
- Real-time optimization of the molecules while controlling the position and orientation
- Show possible bonds






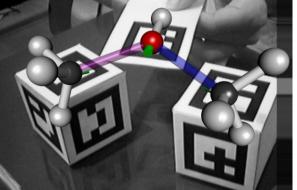




Simulation / Optimization package: TINKER

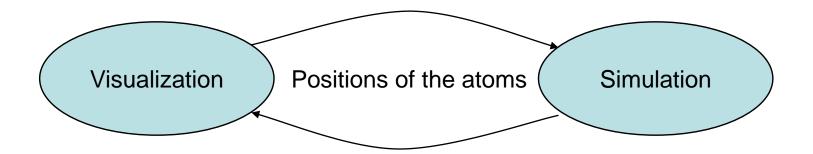
- Fixate one atom of each molecule to the marker.
- Optimize every time interval.
 (Minimize the energy level of the molecules)
- Show the results.



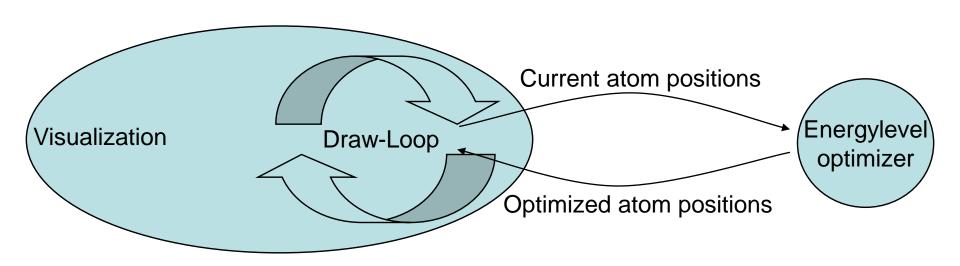














Process of optimizing the molecule structures:

- One molecule:
 - Just pass the atom positions and bonds
- Multiple molecules:
 - Passing just the atom positions is not sufficient → molecules would drift away
 - Fixate one atom per molecule to a given position (Marker position)
 - If the molecules are near enough → connect the molecules and handle as one molecule in the simulation



System interaction

Problem of two handed interaction with the system:

- How to connect two molecules permanently?
 - Gesture to connect the molecules.
- To which marker do we want the connected molecules to stick to?
 - Gesture to select a marker.



Augmented Chemical Reactions – Future Work

- New user interface methods
- New gestures for interaction
- Stereoscopic display (HMD)



Thank You



Used Technique

- Programming language: C#
 - Faster development of window applications
 - Large set of helper-classes (.NET framework)
 - (Tried C++ without .net framework, too much work)
- Tracking: UbiTrack-Library (with wrapper for managed C#)
 - Supports large set of input devices (sensors)
 - Combination of several devices (sensor fusion)
 - Highly configurable (UTQL)
- Visualization: Microsoft XNA
 - Uses DirectX
 - Easy to use
 - Natively in C#
 - Portable to Xbox
 - (Tried C++ OpenSceneGraph. Wrapper for C# was too slow)
- Simulation: TINKER
 - Free molecule optimizer application