# The Massive Mobile Multiuser Framework: Enabling Ad-hoc Realtime Interaction on Public Displays with Mobile Devices

# Tim Weißker, Andreas Berst, Johannes Hartmann, Florian Echtler

Bauhaus-Universität Weimar Weimar, Germany

firstname.lastname@uni-weimar.de

## **ABSTRACT**

In this paper, we present the Massive Mobile Multiuser (M³) framework, a software platform designed to enable setup-free, real-time, concurrent interaction with shared public displays through large numbers of personal mobile devices. This work is motivated by the fact that simultaneous interaction of multiple persons with public displays requires either dedicated tracking hardware to detect gestures or touch, or a way for users to interact through their personal mobile devices. The latter option provides more flexibility but also presents a heightened entry barrier as it often requires installation of custom software.

To address these issues, M³ enables immediate interaction through the mobile browser without requiring prior setup on the user side, and real-time interaction suitable for fast multiplayer games. We present a detailed analysis of latency sources and findings from two real-world deployments of our framework in public settings with up to 17 concurrent users. Despite a resource-constrained environment and an unpredictable selection of client devices, M³ consistently delivers performance suitable for real-time interaction.

#### **ACM CLASSIFICATION KEYWORDS**

H.5.2. User Interfaces: Input Devices and Strategies; H.5.3. Group and Organization Interfaces: Web-based Interfaces

# **AUTHOR KEYWORDS**

public display; mobile device; multi-user interface; real-time interaction; multiplayer gaming

## INTRODUCTION AND MOTIVATION

Although public displays have become a common sight in recent years for applications such as advertisements and entertainment, these displays are still mostly passive information sources. Various approaches exist to enable interaction with such devices, in particular focusing on touch and gestures as

Permission to make digital or hard copies of all or part of this work for personal or classroom use is granted without fee provided that copies are not made or distributed for profit or commercial advantage and that copies bear this notice and the full citation on the first page. Copyrights for components of this work owned by others than the author(s) must be honored. Abstracting with credit is permitted. To copy otherwise, or republish, to post on servers or to redistribute to lists, requires prior specific permission and/or a fee. Request permissions from Permissions@acm.org.

PerDis '16, June 20 - 22, 2016, Oulu, Finland.
Copyright is held by the owner/author(s). Publication rights licensed to ACM.

ACM 978-1-4503-4366-4/16/06 \$15.00

DOI: http://dx.doi.org/10.1145/2914920.2915004



Figure 1. A massive multiplayer soccer game was implemented on the basis of  $M^3$  framework. 17 users play concurrently on a large public display using their personal mobile devices at an electronic arts festival.

interface modalities. However, these options usually offer only a limited set of actions (gestures), cannot be scaled to arbitrary display sizes (touch), or offer only limited support for multiple concurrent users (both). If a more complex interface with multi-user support is desired, particularly for large groups of 10 or more users, an alternative is to employ the users' personal mobile devices. Unfortunately, this approach suffers from a heightened entry barrier as users are usually required to install a custom app before interaction is possible. A recent example for such a scenario is TextBlaster by Vertanen et al. [22]. Given that only a short time window is available to engage potential users in a walk-up-and-use scenario [15], the end result is often that no interaction will take place after all.

To address these issues, we present the Massive Mobile Multiuser (M³) framework, which allows setup-free, real-time interaction with public displays by utilizing the mobile browser. Depending on the scenario, users only have to visit a web page, which may be presented via a short printed URL or a QR code to start interacting. In particular, our system has sufficiently low latency to enable interaction even with fast-paced multiplayer games. Although a large body of research on this topic exists, our approach is, to our knowledge, the first to combine setup-free interaction, real-time capabilities and support for a large number of concurrent users.

In this paper, we give an overview of the architecture of M<sup>3</sup>, describe our analysis and measurements of the system's latency, and present our findings from two real-world de-

ployments in a resource-constrained environment with 97 distinct users (up to 17 concurrently). The API as well as all source code for the framework and the sample game is available under an open-source license at <a href="https://github.com/mmbuw/massive-mobile-multiplayer">https://github.com/mmbuw/massive-mobile-multiplayer</a>. A video showing live interaction of 17 participants at a public event is available at <a href="https://www.youtube.com/watch?v=niA5Vwu3BtE">https://www.youtube.com/watch?v=niA5Vwu3BtE</a>.

## **RELATED WORK**

Interaction with public displays is a topic which has already been explored by numerous researchers, although not in the combination of features we focus on (no setup, real-time interaction, multiple users). We identify three main directions of research pertinent to our approach: vision-based and browser-based interaction using personal mobile devices, and gestural interaction using sensors embedded into the display.

Vision-based interaction usually employs an approach where the public display is viewed through a live video feed on the mobile device and interaction is done through touch on the video representation. A seminal example is Touch Projector by Boring et al. [4] although earlier work by Ballagas et al. [3] already presented a similar approach on non-touch devices. Common limitations of this approach are that it requires a custom app to be installed before interaction can take place, and that the mobile device has to be held in a camera-like pose to enable interaction.

Browser-based interaction, on the other hand, emphasizes the aspect of requiring no setup prior to interaction, which is performed through the pre-installed web browser on the mobile device. For example, Kubitza et al. present VEII [13, 14], which allows on-site modificiation of public displays in museums through a mobile device. Alt et al. present Digifieds [1, 2], a framework to exchange content with public digital notice boards using a combination of mobile apps and custom websites. Geel et al. show PresiShare [10], a setup-less web application for mobile devices, which uses QR codes to share media on multiple public displays. MoCHA, a modular webbased multi-device framework by Oat et al. uses QR codes to establish the connection between client and server [19].

Dingler et al. present uCanvas [7], a web-based framework to employ the mobile device's accelerometer for interaction with the public display. In the context of collaborative music creation, Weitzner et al. developed MassMobile [23], an audience participation framework designed to control a large Max/MSP installation. Also, recent versions of the Android operating system include Google Nearby [11], an API designed to enable interaction between co-located smartphones and optionally also shared displays. The latter approach, however, again requires prior installation of a custom app and is not platform-independent.

Both the smartphone-camera- and browser-based research directions do not seem to focus on simultaneous real-time interaction from multiple users. Although both approaches should in theory be capable of supporting multiple concurrent users, this has not been investigated extensively. When multi-user capability is desired, most research currently centers around gesture-based interaction using sensors such as the Kinect.

One current example is ShadowTouch by Elhart et al. [8], in which the users' silhouettes are overlaid over the display and augmented with individual selection menus. A similar approach with depth cameras, focusing on a playful experience in a shop window for multiple passersby, was presented by Müller et al. [17].

# ARCHITECTURE OF M<sup>3</sup> FRAMEWORK

The M³ Framework consists of a *client-server architecture*, in which a server performs the application logic and renders a visualization of its internal model to the shared public display. The mobile client devices collect inputs from their respective users for manipulating this model and forward them to the server using a wireless communication channel. Following these principles, our framework consists of three modules. While the *frontend* runs on the client devices, the *backend* and the *application* are deployed on the server. The relationships between these modules are illustrated in Figure 2.

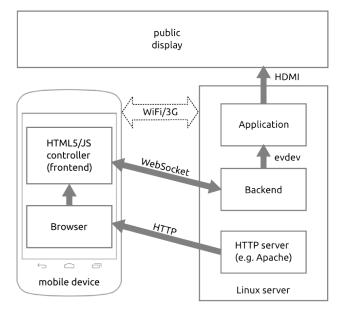


Figure 2. Graphical illustration of M³ framework's architecture. The frontend module runs on the mobile client device; the backend and the application module are deployed on the server to which the public display is connected. To send messages to the the server, a wireless communication channel is used.

## **Frontend**

When a user wants to participate, they wirelessly connect their mobile device to the server. By opening a specific URL in a browser, the connected client is supplied with the *frontend* module of the framework via a regular web server. This module opens a *WebSocket* [9] connection to the backend for realtime communication. In order to collect input data from the user, it displays a virtual input device interface using HTML5 and JavaScript. Examples for simulated input device interfaces include a virtual keyboard or a game controller. The frontend currently supports the mobile Firefox, Safari and Chrome browsers. As the concrete appearance of this mobile interface depends on the intended usage scenario, it is the task of the developer to create the involved UI elements together with their touch event handling. After a touch has been recognized,

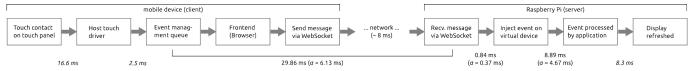


Figure 3. A detailed analysis of latency sources involved in the usage of  $M^3$  Framework. The illustrated time values were both researched (cursive) and measured to describe the average case; when we were supplied with a worst case time, we assumed half of it as average value.

the framework specifies the encoding of messages to be sent to the server via the WebSocket connection.

#### **Backend**

The Linux-based *backend* module is the core of the framework, which runs on the server and waits for incoming WebSocket connections by mobile client devices. When a new connection is established, this module creates an event device using the *uinput* library, which allows dynamic creation of virtual input devices. Each incoming message from a client is then interpreted, and the corresponding event is triggered on the respective event device. Before compilation of the backend module, the allowed event types, event codes and corresponding WebSocket messages can be customized in a configuration file by the developer.

The configuration file in Listing 1, for example, defines event devices producing continuous absolute values in twodimensional space and a discrete button value.

Listing 1. Example backend configuration for continuous absolute 2D and discrete button input.

type EV\_ABS AB event ABS\_X X event ABS\_Y Y

type EV\_KEY K event BTN\_A A

This specification of events also defines the plain-text protocol for the respective socket messages. According to Listing 1, examples for valid socket messages include ^EV\_ABS ABS\_X 111\$ and ^EV\_KEY BTN\_A 1\$ for injecting single events and ^EV\_ABS \* 111 222\$ for multiple ones in a single message. The third word at the end of a configuration line defines an alias for the corresponding type or event, which may help to reduce the amount of data sent via the socket. Consequently, ^AB X 123\$ is also a valid message, which is equivalent to the first example. The caret and dollar signs are delimiters to detect corrupted messages.

#### **Application**

The task of the *application* module is to provide an internal model, which is visualized on the shared public display and can be modified by the client devices. This module runs on the server and waits for new event devices to appear. For each of these devices, it maps the incoming events to changes in the internal model using an appropriate transfer function. As a result, the coupling of the application to the backend module is only given by the *evdev* interface and therefore is very loose, which makes the application easily exchangeable according to the intended usage context. The framework provides the user

with an extensible application skeleton, which is able to react to new devices and read their inputs. As the application itself obviously depends on the usage context of the framework, it needs to be fully created by the developer. Note that due to the use of the standard Linux *evdev* interface, all potential applications could also utilize standard physical input devices like game pads connected via USB.

# **ANALYSIS OF LATENCY SOURCES**

In order to determine the viability of our approach for real-time interaction, we analyzed the total latency of the system. To this end, we deployed the server modules of the  $M^3$  framework on a Raspberry Pi to mirror the intended usage scenario as a low-power gaming appliance. Our main test client was a Samsung GT-18190 running Chrome on Android 4.1.2, which connected to the server using a WiFi network provided directly by the server through an USB WiFi adapter acting as access point. The frontend module was delivered by an *Apache2* web server. In our test setup, it provided an interface with a single touch button, which made a corresponding circle on the shared public screen flash up. Our goal was to estimate the total time a touch contact on the mobile device required to be recognized, processed and displayed on the shared public screen. The results of our latency analysis are illustrated in Figure 3. It can be divided into the processing times solely introduced by  $M^3$  framework itself plus additional times dependent on the mobile device, the network and the public display in use.

#### Framework components

An event arriving at the mobile operating system's event management queue needs to be forwarded to the frontend module of  $M^3$  running in the web browser, which then recognizes that the button on the virtual input device was pressed. This information is encoded in a message and sent to the server over the WebSocket connection. In order to quantify the time needed for these steps, we wrote a script for the *monkeyrunner* UI testing tool, which injected 100 touch events into the event pipeline in irregular intervals. By computing the time difference between event injection and network packet arrival at the Raspberry Pi server (using the tcpdump network capturing utility), we measured an average duration of 29.86 ms (standard deviation  $\sigma = 6.13$  ms) for these components. Further tests involving more modern client devices revealed that the time from event management queue to network packet arrival on the server can be even lower, going down to 12.12 ms ( $\sigma$  = 2.73 ms) on a Google Nexus 4.

When a network packet arrives on the server, it needs to be processed by the backend module of  $M^3$ , and the intended event needs to be triggered on the corresponding event device. We measured 100 time differences between the arrival of a network packet and the time stamp of the triggered event,

resulting in an average latency of 0.84 ms ( $\sigma = 0.37$  ms) for the backend module.

In the last step, the application module needs some additional time to react to the triggered event on the event device. In our example, we therefore measured the time differences between an event's time stamp and the time of the method call coloring the circle on the shared public display. As our application's main loop runs at 60Hz, we expected a worst case time of 16.67 ms for this step. Measurements with 100 events resulted in an average of 8.89 ms ( $\sigma = 4.67$  ms), confirming this expectation.

# **External components**

For our previous analyses, we injected touch events artificially using the *monkeyrunner* tool. However, in real-world deployments of our architecture, touch events are generated by the user; thus, we need to examine the time which is needed to recognize touches on the mobile device's touch layer and to forward them to the event queue. This is extensively discussed by Padre [20] and Chang [5], which leads us to assume an average latency of 16.6 ms for the touchscreen (considering the touchscreen itself is sampled at 100 Hz, but internally synchronized to the LCD refresh rate of 60 Hz, which results in slightly varying response times to a touch), plus an additional 2.5 ms for internal preprocessing.

Finally, we also need to take the refresh rate of the public display into account, which introduces some additional time after the draw call coloring the circle until the actual noticeable color change on the screen. If, like in our case, the public display runs at a refresh rate of 60Hz, another 8.3 ms latency need to be assumed on average (16.67 ms in the worst case).

# Interpretation and discussion

Until recently, interactive systems aimed to achieve latency below 100 ms according to Wickens [24]. However, more recent work by Ivkovic et al. [12] showed that user performance in targeting and tracking tasks already begins to decline slightly at latencies around 70 ms when compared to a baseline latency of 11 ms. Using a custom high-speed touch sensor and output system, Ng et al. showed that even latencies below 10 ms can still be noticed by some users [18]. However, as we are targeting commodity hardware, we consequently aimed for a total system latency below 70 ms to avoid impeding user performance. The measured components of  $M^3$  framework total up to 39.59 ms (Samsung GT-I8190) and 21.85 ms (Google Nexus 4). Even when adding the estimated latencies introduced by external components, we still achieve an estimated latency of 66.99 ms for the older Samsung device and 49.25 ms for the more modern Nexus device.

As a result, we can state that our setup is fully compatible with applications requiring real-time communication. Although our analysis focused on Android devices due to their better-documented internals, comparable performance was observed on a variety of iOS-based devices during our real-world deployments.<sup>1</sup>

As mentioned before, the illustrated values were measured with client devices directly connected to the server using a WiFi connection without additional network hops. Naturally, when the network complexity is higher, the resulting additional latency needs to be added to the total, as also indicated in earlier research by Clinch et al. [6]. In an additional experiment, we connected the server to the Internet and measured an average round-trip time of 111.50 ms ( $\sigma = 61.38$  ms) over a 4G connection, resulting in approximately 55 ms of additional latency. Compared to the average round-trip time of 15.77 ms ( $\sigma = 7.94$  ms) for the local WiFi network which consequently contributes about 8 ms of latency, this is a noticeable difference, which is likely even larger when an earlier-generation network is used. Consequently, when real-time interaction is required, we suggest using a local WiFi network; otherwise, connecting to the server via the Internet may be a viable alternative.

# **REAL-WORLD DEPLOYMENT OF** *M*<sup>3</sup>

In order to evaluate our framework in a real-life setting with fast-paced multi-user interaction, we implemented a gaming appliance based on a Raspberry Pi. We assumed that attracting people to test the interface was easier when using a playful application as opposed to an artificial test setup or a more work-focused implementation as also indicated by other research [16]. Consequently, we developed a video game loosely based off  $HaxBall^2$ , a simplified 2D soccer variant. It is well suited as a stress test for our framework as it requires constant interaction and fast reaction times while allowing players to join or leave at any time. This game was deployed during an open-lab event at our university as well as during a digital arts exhibition. For the actual look of the game, refer to Figure 1.

The game constantly repeats rounds of 3 minutes duration, which users can join at any given time. For our system, this is done by simply joining our WiFi network and accessing any arbitrary URL. The user will then be forwarded to the captive portal page of our game and prompted to choose a user name. The phone then becomes the user's controller (see also figure 4). Users are auto-assigned to the blue or the red team based on current score and team size; team color is also indicated by the UI elements on the frontend. Each user is embodied by a colored player circle on the field.



Figure 4. The frontend module of the deployed soccer game using M<sup>3</sup> framework obtains relative input values by simulating a joystick; furthermore, a dedicated screen area serves as a discrete button input.

<sup>&</sup>lt;sup>1</sup>Out of 97 total participating devices, 27 were identified as Apple devices via their MAC addresses.

<sup>&</sup>lt;sup>2</sup>http://www.haxball.com

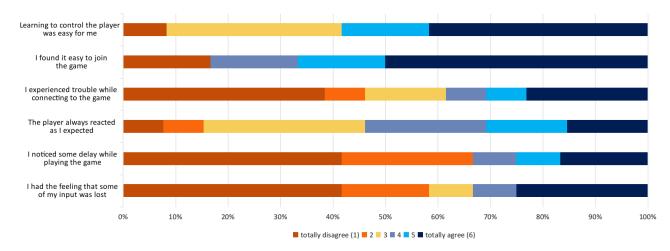


Figure 5. Results of our post-game questionnaire, to which users were redirected after they had left the game or the 30-seconds timeout was reached. The questionnaire was filled in by 13 participants.

Over the course of two days and a total of about 8 hours, we recorded a total of 143 games with user participation. Note that the framework was running continuously and without interruptions for the whole time period. On average, the games were played by  $5.36~(\sigma=3.01)$  participants and ended with a total of 5.51 goals scored, which were nearly equally distributed over the two teams. The average user's connection lasted for 305.8 seconds, which equals to roughly 5.1 minutes or 1.7 games. We recorded a total of 97 different MAC addresses and our longest connection recorded lasted for 2106 seconds. Note that our system disconnects inactive users after 30 seconds, so the user had actually been playing for 35 minutes straight. We received enthusiastic informal feedback from participants, and several requests to deploy the game in other contexts such as an office lounge.

To gather additional subjective data, we also redirected users to a short post-game questionnaire in the browser after they had left the game or the 30-seconds timeout was reached. This questionnaire was completed by 13 users out of 97, likely due to the fact that many participants simply pocketed their phone at the end of the game and left without further looking at the browser.

We asked our users to rate six aspects of their experience on a 6-point Likert scale (with 1 representing "totally disagree" and 6 being "totally agree"). We have illustrated the questions and their respective scores in Figure 5. The perceived latency and the feeling that given input got lost were both rated low (median Mdn = 2; mode Mo = 1), which confirms that  $M^3$ framework's implementation functions fast and correctly. Furthermore, people found it very easy to join the game (Mdn =6; Mo = 6) and also to learn how to control their player figure on the shared screen (Mdn = 5; Mo = 6). While most of the people didn't experience problems during connecting to the game (Mdn = 3; Mo = 1), the median score indicates that there were some exceptions. We assume that this value was heavily influenced by the fact that recent Android phones often automatically disconnect from WiFi networks that do not provide Internet access, which was the case for our network. The most

negative feedback was given to the question whether the player figure always reacted to user input as expected (Mdn = 4; Mo = 3), which we partially lead back to our rather uncommon acceleration-based transfer function [25] supplemented by our friction simulation.

## **CONCLUSION AND FUTURE WORK**

We have presented the Massive Mobile Multiuser framework, which combines real-time capabilities and setup-free interaction with public displays using personal mobile devices. We showed an in-depth analysis of the system's total latency and discussed results from two public deployments, which confirmed our expectation that M³ enables a large number of users to interact concurrently, in real time, and without discouraging setup procedures. A central finding from our analysis is that if a latency budget of at most 70 ms is assumed, "fixed costs" such as touchscreen and display latency already consume roughly half of this budget, requiring the use of fast networks such as local WiFi connections for providing real-time interaction.

The framework is designed in a modular way in order to provide easy exchangeability of functionalities and use cases. While the source code for the backend module usually remains constant, the frontend and the application are strongly dependent on the framework's usage context. Going from a 2D to a 3D gaming scenario, another imaginable frontend could, for example, provide two control sticks for manipulating both the player's and the camera's movements separately. Apart from gaming, collaborative text editing involving a keyboard frontend might also be an interesting use case for the framework.

Prior studies suggest that using mobile touch displays as input for controlling content on larger screens perform better than or equivalent to mobile-only or hybrid modalities in simple search tasks [21]. However, the more complex the mobile frontend becomes, the more attention shifts between the displays are needed to accomplish a task. This is mainly due to the need of locating specific interface elements and the lack

of haptic feedback provided by the touch surface. In order to reduce this number of attention shifts, another interesting extension to the framework could involve using device motion in the frontend to supplement touch inputs, similar to [7]. As the configurable backend already supports the full set of input events defined in the Linux kernel, including accelerometer data, no changes are required there.

## **ACKNOWLEDGMENTS**

This work has been presented as a demo at the electronic arts festival Evoke 2015<sup>3</sup> and at the CHI 2016 interactivity session.

#### **REFERENCES**

- 1. Florian Alt, Thomas Kubitza, Dominik Bial, Firas Zaidan, Markus Ortel, Björn Zurmaar, Tim Lewen, Alireza Sahami Shirazi, and Albrecht Schmidt. 2011. Digifieds: insights into deploying digital public notice areas in the wild. In Proceedings of the 10th International Conference on Mobile and Ubiquitous Multimedia (MUM '11). ACM, 165-174. http://dl.acm.org/citation.cfm?id=2107618
- 2. Florian Alt, Alireza Sahami Shirazi, Thomas Kubitza,
- and Albrecht Schmidt. 2013. Interaction techniques for creating and exchanging content with public displays. In Proceedings of the SIGCHI Conference on Human Factors in Computing Systems (CHI '12). ACM, 1709-1718. http://dl.acm.org/citation.cfm?id=2466226
- 3. Rafael Ballagas, Michael Rohs, and Jennifer G. Sheridan. 2005. Sweep and Point and Shoot: Phonecam-based Interactions for Large Public Displays. In CHI '05 Extended Abstracts on Human Factors in Computing Systems (CHI EA '05). ACM, New York, NY, USA, 1200-1203. DOI: http://dx.doi.org/10.1145/1056808.1056876
- 4. Sebastian Boring, Dominikus Baur, Andreas Butz, Sean Gustafson, and Patrick Baudisch. 2010. Touch Projector: Mobile Interaction Through Video. In *Proceedings of the* SIGCHI Conference on Human Factors in Computing Systems (CHI '10). ACM, New York, NY, USA, 2287-2296. DOI:
  - http://dx.doi.org/10.1145/1753326.1753671
- 5. Mason Chang. 2014. Android Touch Resampling Algorithm. (2014). Retrieved April 15, 2016 from http://www.masonchang.com/blog/2014/8/25/ androids-touch-resampling-algorithm.
- 6. Sarah Clinch, Jan Harkes, Adrian Friday, Nigel Davies, and Mahadev Satyanarayanan. 2012. How close is close enough? Understanding the role of cloudlets in supporting display appropriation by mobile users. In Pervasive Computing and Communications (PerCom), 2012 IEEE International Conference on. IEEE, 122–127.
- 7. Tilman Dingler, Tobias Bagg, Yves Grau, Niels Henze, and Albrecht Schmidt. 2015. uCanvas: A Web Framework for Spontaneous Smartphone Interaction with Ubiquitous Displays. In Human-Computer Interaction –

- INTERACT 2015, Julio Abascal, Simone Barbosa, Mirko Fetter, Tom Gross, Philippe Palanque, and Marco Winckler (Eds.). Number 9298 in Lecture Notes in Computer Science. Springer International Publishing, 402–409. http://link.springer.com/chapter/10.1007/ 978-3-319-22698-9\_27
- 8. Ivan Elhart, Federico Scacchi, Evangelos Niforatos, and Marc Langheinrich. 2015. ShadowTouch: A Multi-user Application Selection Interface for Interactive Public Displays. In *Proceedings of the 4th International* Symposium on Pervasive Displays (PerDis '15). ACM, New York, NY, USA, 209–216. DOI: http://dx.doi.org/10.1145/2757710.2757735
- 9. Ian Fette and Alexey Melnikov. 2011. The WebSocket Protocol (RFC6455). (2011). Retrieved September 25, 2015 from https://tools.ietf.org/html/rfc6455.
- 10. Matthias Geel, Daniel Huguenin, and Moira C. Norrie. 2013. PresiShare: Opportunistic Sharing and Presentation of Content Using Public Displays and QR Codes. In Proceedings of the 2Nd ACM International Symposium on Pervasive Displays (PerDis '13). ACM, New York, NY, USA, 103-108. DOI: http://dx.doi.org/10.1145/2491568.2491591
- 11. Google, Inc. 2015. Nearby. (2015). Retrieved September 25, 2015 from https://developers.google.com/nearby/.
- 12. Zenja Ivkovic, Ian Stavness, Carl Gutwin, and Steven Sutcliffe. 2015. Quantifying and Mitigating the Negative Effects of Local Latencies on Aiming in 3D Shooter Games. In Proceedings of the 33rd Annual ACM Conference on Human Factors in Computing Systems (CHI '15). ACM, New York, NY, USA, 135–144. DOI: http://dx.doi.org/10.1145/2702123.2702432
- 13. Thomas Kubitza, Sarah Clinch, Nigel Davies, and Marc Langheinrich. 2013. Using mobile devices to personalize pervasive displays. ACM SIGMOBILE Mobile Computing and Communications Review 16, 4 (2013), 26–27. http://dl.acm.org/citation.cfm?id=2436211
- 14. Thomas Kubitza, Sascha Thullner, and Albrecht Schmidt. 2015. VEII: A Toolkit for Editing Multimedia Content of Interactive Installations On-site. In *Proceedings of the 4th* International Symposium on Pervasive Displays (PerDis '15). ACM, New York, NY, USA, 249-250. DOI: http://dx.doi.org/10.1145/2757710.2776806
- 15. Jörg Müller, Florian Alt, Daniel Michelis, and Albrecht Schmidt. 2010. Requirements and Design Space for Interactive Public Displays. In *Proceedings of the* International Conference on Multimedia (MM '10). ACM, New York, NY, USA, 1285-1294. DOI: http://dx.doi.org/10.1145/1873951.1874203
- 16. Jörg Müller, Dieter Eberle, and Konrad Tollmar. 2014. Communiplay: A Field Study of a Public Display Mediaspace. In Proceedings of the 32Nd Annual ACM Conference on Human Factors in Computing Systems (CHI '14). ACM, New York, NY, USA, 1415–1424. DOI: http://dx.doi.org/10.1145/2556288.2557001

<sup>&</sup>lt;sup>3</sup>https://www.evoke.eu/2015/

- 17. Jörg Müller, Robert Walter, Gilles Bailly, Michael Nischt, and Florian Alt. 2012. Looking Glass: A Field Study on Noticing Interactivity of a Shop Window. In *Proceedings of the SIGCHI Conference on Human Factors in Computing Systems (CHI '12)*. ACM, New York, NY, USA, 297–306. DOI: http://dx.doi.org/10.1145/2207676.2207718
- 18. Albert Ng, Julian Lepinski, Daniel Wigdor, Steven Sanders, and Paul Dietz. 2012. Designing for Low-latency Direct-touch Input. In *Proceedings of the 25th Annual ACM Symposium on User Interface Software and Technology (UIST '12)*. ACM, New York, NY, USA, 453–464. DOI: http://dx.doi.org/10.1145/2380116.2380174
- 19. E. Oat, M. Di Francesco, and T. Aura. 2014. MoCHA: Augmenting pervasive displays through mobile devices and web-based technologies. In *Pervasive Computing and Communications Workshops (PERCOM Workshops)*, 2014 IEEE International Conference on. 506–511. DOI: http://dx.doi.org/10.1109/PerComW.2014.6815258
- Joe Padre. 2014. Understanding touch responsiveness -Touchscreen technology series 2. (2014). Retrieved April 15, 2016 from http://developer.sonymobile.com/ 2014/07/02/understanding-touch-responsivenesstouchscreen-technology-series-2/.

- 21. Umar Rashid, Miguel A. Nacenta, and Aaron Quigley. 2012. The Cost of Display Switching: A Comparison of Mobile, Large Display and Hybrid UI Configurations. In *Proceedings of the International Working Conference on Advanced Visual Interfaces (AVI '12)*. ACM, New York, NY, USA, 99–106. DOI: http://dx.doi.org/10.1145/2254556.2254577
- Keith Vertanen, Justin Emge, Haythem Memmi, and Per Ola Kristensson. 2014. Text Blaster: A Multi-player Touchscreen Typing Game. In CHI '14 Extended Abstracts on Human Factors in Computing Systems (CHI EA '14). ACM, New York, NY, USA, 379–382. DOI: http://dx.doi.org/10.1145/2559206.2574802
- Nathan Weitzner, Jason Freeman, Yan-Ling Chen, and Stephen Garrett. 2013. massMobile: towards a flexible framework for large-scale participatory collaborations in live performances. *Organised Sound* 18, Special Issue 01 (April 2013), 30–42. DOI: http://dx.doi.org/10.1017/S1355771812000222
- 24. Christopher D. Wickens, Justin G. Hollands, and Raja Parasuraman. 2012. *Engineering Psychology & Human Performance* (4th ed.). CRC Press, Boston.
- Shumin Zhai. 1995. Human performance in six degree of freedom input control. Ph.D. Dissertation. University of Toronto.