



### **Hauptseminar/Master Seminar:**

# Machine Learning Methods for Computer Vision Applications

Olivier Pauly, Slobodan Ilic, Nassir Navab,





### Goals of the Seminar

# Seminar Topic Machine Learning and Computer Vision

### Learn how to:

- Read scientific papers.
- Research the state of the art on a specific topic.
- Write a scientific report.
- Do a scientific presentation.





### **Scientific Communication**

- **During your studies:** Understand and discuss existing literature related to your own thesis (Bachelor's, Master's, Diploma).
- Scientific publications (Conference / Journals / Workshops):
  - Hundreds of conferences and journals on different topics
  - Present your own research and contribution to other researchers
  - Exchange of knowledge, make contacts
  - Confirmation and validation of contributions





### **Related Conferences / Journals**

#### **Conferences**

- (CVPR) IEEE Computer Society Conference on Computer Vision and Pattern Recognition
- (ICCV) International Conference on Computer Vision
- (ECCV) European Conference on Computer Vision
- (NIPS) Neural Information Processing Systems
- (MICCAI) Medical Image Computing and Computer Assisted Interventions

#### **Journals**

- (PAMI) IEEE Transactions on Pattern Analysis & Machine Intelligence
- (IJCV) Springer International Journal on Computer Vision
- (CVIU) Elsevier Computer Vision and Image Understanding
- (TMI) IEEE Transactions on Medical Imaging
- (MIA) Medical Image Analysis





# **Previous Years' Papers**

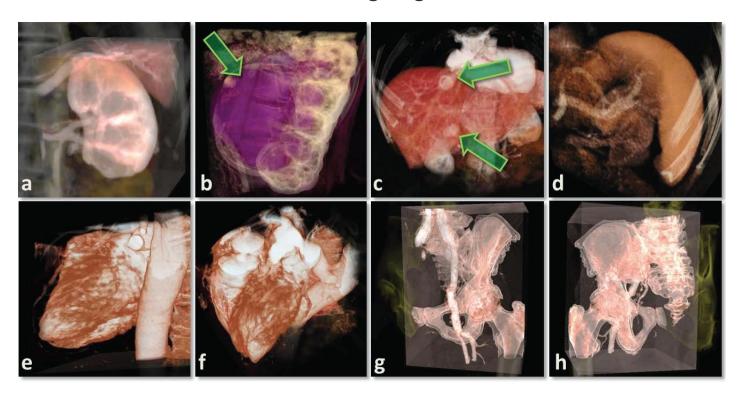
Medical Image Analysis
Object Detection and Tracking
Image Analysis
Human Motion Analysis





# **Medical Image Analysis**

Organ Localization in CT scans using regression forests



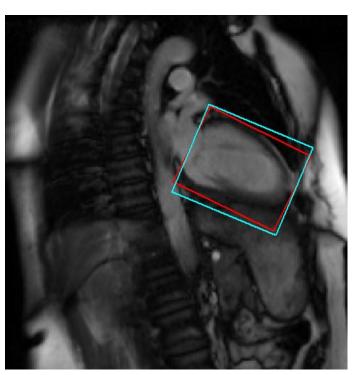
Criminisi, Shotton et al.: Regression Forests for Efficient Anatomy Detection and Localization in CT Studies, MICCAI (2010)

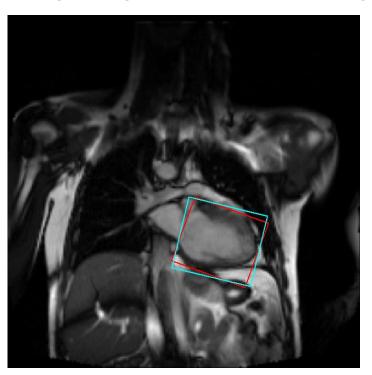




# **Medical Image Analysis**

Organ Localization in CT/MR scans using Marginal Space Learning





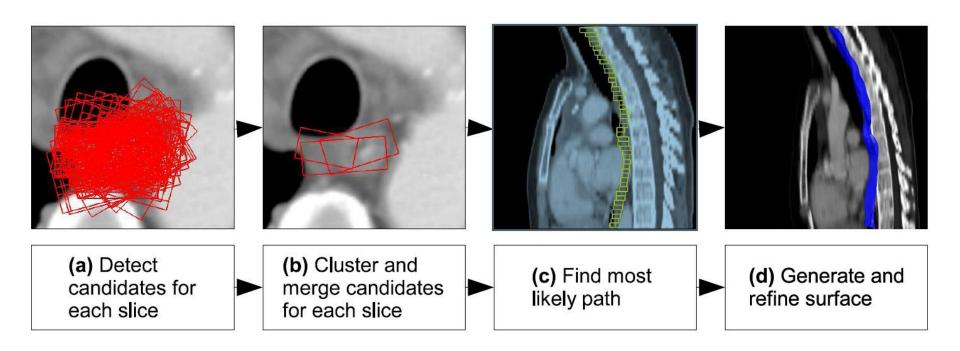
Zheng, Georgescu et al.: Marginal Space Learning for Efficient Detection of 2D/3D Anatomical Structures in Medical Images, IPMI (2009)





# **Medical Image Analysis**

Segmentation in CTscans using Marginal Space Learning



Feulner, Zhou et al.: Fast Automatic Segmentation of the Esophagus from 3D CT Data Using a Probabilistic Model, MICCAI (2009)





# **Object Detection and Tracking**

## Hough Forests




Fig. 1: For each of the three patches emphasized in (a), the pedestrian class-specific Hough forest casts weighted votes about the possible location of a pedestrian (b) (each color channel corresponds to the vote of a sample patch). Note the weakness of the vote from the background patch (green). After the votes from all patches are aggregated into a Hough space (c), the pedestrian can be detected (d) as a peak in this image.

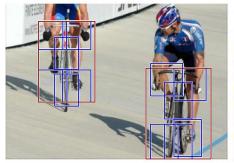
Gall, Yao et al.: Hough Forests for Object Detection, Tracking, and Action Recognition, PAMI 2011








# **Object Detection and Tracking**

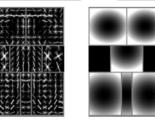
Part-based Object detection


















Felzenszwalb, Girshick et al: Object Detection with Discriminatively **Trained Part Based Models.** PAMI (2010)





# **Image Analysis**

### Texture segmentation



Santner, Unger et al.: Interactive Texture Segmentation using Random Forests and Total Variation, BMVC (2009)





# Image Analysis

Super-resolution



Yang, Huang and Yang: Exploiting Self-Similarities for Single Frame Super-Resolution, ACCV (2010)





# **Human Motion Analysis**

Human Pose Estimation using KINECT



Shotton, Fitzgibbon et al.: **Real-Time Human Pose Recognition in Parts** from Single Depth Images, CVPR (2011)





# **Human Motion Analysis**

Human Pose Estimation / Action Recognition



(a) Silhouette

(b) Action Recognition (c) Pose Distribution

(d) Final Pose

Gall, Yao and van Gool: **2D Action Recognition Serves 3D Human Pose** Estimation, ECCV (2010)





# This year's topics

#### **Presentation Topics**

Please choose one of the following papers for your seminar presentation. For obtaining the full-text PDFs, please use Google and especially Google Scholar. In case you are interested in a paper but cannot find the full text, please e-mail us. Please send a mail to Olivier Pauly (pauly@in.tum.de) as soon as possible with your preferred topic.

#### Medical Image Analysis

- (taken) Lee, Hofmann et al.: Learning Similarity Measure for Multi-Modal 3D Image Registration, CVPR (2009)
- O Lucchi, Smith et al.a: Supervoxel-Based Segmentation of Mitochondria in EM Image Stacks with Learned Shape Features, TMI (2011)
- O Geremia, Clatz et al.: Spatial Decision Forests for MS Lesion Segmentation in Multi-Channel Magnetic Resonance, Neuroimage (2011) O (taken) Huh, Ker, Bise et al.: Automated Mitosis Detection of Stem Cell Populations in Phase-Contrast Microscopy Images, IEEE TMI (2011)
- (taken) Zheng, Barbu, Georgescu et al.; Four-Chamber Heart Modeling and Automatic Segmentation for 3D Cardiac CT Volumes using Marginal Space Learning and Steerable Features, IEEE TMI (2008)
- O (taken) Montillo, Shotton et al.: Entangled Decision Forests and their Application for Semantic Segmentation of CT Images, IPMI (2011)
- O Iglesias, Konukoglu et al.: Combining Generative and Discriminative Models for Semantic Segmentation of CT Scans via Active learning, IPMI (2011)
- O (taken) Turetken, Blum et al.: Reconstructing Geometrically Consistent Tree Structures from Noisy Images, MICCAI (2010)
- (taken) Smith, Carleton et al.: Fast Ray Features for Learning Irregular Shapes, ICCV (2009)
- (taken) Kohlberger, Zhang et al.: Automatic Multi-Organ Segmentation Using Learning-based Segmentation and Level Set Optimization, MICCAI (2011)

#### **Dimensionality Reduction**

O (taken) Carreira-Perpiñán and Lu: Parametric Dimensionality Reduction by Unsupervised Regression, CVPR (2010)

#### **Image Analysis**

- O (taken) Kim, Lee and Lee: Learning Full Pairwise Affinities for Spectral Segmentation, CVPR (2010)
- O (taken) Alzate and Suykens: Multiway spectral clustering with out-of-sample extensions through weighted kernel PCA, PAMI (2010)

#### **Human Motion Analysis**

- O Jiang: Human Pose Estimation Using Consistent Max-Covering, ICCV (2009)
- O (taken) Darby, Li and Costen: Tracking human pose with multiple activity models, Pattern Recognition (2010)
- O Li, Fermuller et al.: Learning Shift-Invariant Sparse Representation of Actions CVPR (2010)
- O Urtasun, Fleet, Hertzmann and Fua: Priors for People Tracking from Small Training Sets, ICCV (2005)
- O (taken) Tian, Li and Sclaroff: Articulated Pose Estimation in a Learned Smooth Space of Feasible Solutions, CVPR (2005)
- O Sigal, Black et al.: Loose-limbed People: Estimating Human Pose and Motion using Non-parametric Belief Propagation, IJCV
- O (taken) Freifeld, Weiss et al.: Contour people: A parameterized model of 2D articulated human shape, CVPR (2010)
- (taken) Eichner, Marin-Jimenez et al.: Articulated Human Pose Estimation and Search in (Almost) Unconstrained Still Images, ETH Zurich (2010)
- O (taken) Nowozin, Rother et al.: Decision Tree Fields, ICCV (2011)
- O (taken) Girshik. Shotton et al.: Efficient Regression of General-Activity Human Poses from Depth Images. ICCV (2011)
- O (taken) Kontschieder, Rota Bulo et al.: Structured Class-Labels in Random Forests for Image Labelling, ICCV (2011)





# In Practice...

Reading the paper Presentation Report





### The Seminar in Practice....

- SWS: 2+0 ECTS: 4 Credits. Course Language: English
- ~ 2-3 presentations per session.
- **Presentation**: 20 min presentation / 10 min questions. Download the template from the seminar webpage.
- Write a report (max 8 pages). Download the template from the seminar webpage.
- Attendance and participation of the seminar meetings
  - Participation: read the abstract, see figures, read introduction and conclusions.
  - Prepare questions.





### The Seminar in Practice....

1 Prepare

- $\rightarrow$
- Read, read and read.....
- Prepare the presentation and report.
- 2 2 weeks before ->
- Fix a meeting (send a mail to your supervisor)

(3) 1 week before



 Discuss the report and presentation with your supervisor

4 Presentation



 + questions, exchange of ideas, feedback.

(5) 1 week after



Send the final report





### **Contents of the Presentation**

As a rule of thumb: max 1 slide per minute (max 20 slides for 20 mins)

- Present the paper
  - Type and year of publication: journal, conference, workshop, etc.
  - Authors/Institution

#### Motivation and Goal

- What is the problem that the authors try to solve?
- Name potential applications: what for?
- General motivation: why is it interesting?

#### Related Work (state of the art)

- Mention most similar approaches and explain how your paper is different from them?
- Citing/Referencing other people's work [Lastname-Conference-Year].

#### Method

- Overview (1 or 2 slides): input, output, contribution (the proposed new elements)
- Method/Algorithm (Only key ideas).

#### Results (short version)

- Explain the type of data used.
- Validation: what is being validated and how.
- Conclusion (include your own conclusions)





### Related Work: Access to Scientific Publications

- Access to the most publications is not free
- Many publications can be accessed for free using the TUM-proxy
- Some places to look for publications:
  - Google Scholar <a href="http://scholar.google.de">http://scholar.google.de</a>
  - Citeseer <a href="http://citeseer.ist.psu.edu/">http://citeseer.ist.psu.edu/</a>
  - Our library
    - Books and electronic media...
    - Link to instructions how to access/download electronic media: http://www.biblio.tu-muenchen.de/medien/emedien.html
    - Link to access/download media outside of the campus:

<a href="http://www.lrz-">http://www.lrz-</a>
muenchen.de/services/netzdienste/proxy/documentweb/





# **Contents of the Report (Max 8 pages)**

Follow the structure of a scientific publication.

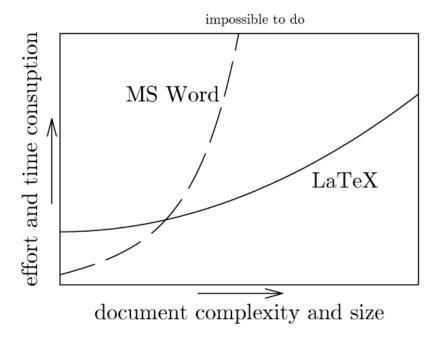
- Abstract and Introduction (~1 page)
  - General motivation.
- State of the Art and Contributions (~2 pages)
  - Look for related papers, books, websites, videos etc. e.g. Papers citing the studied work.
  - How is this paper different from (SoA)? e.g What is new? What is better? What is faster?
- Problem statement (~1 page)
  - Mathematical formulation
- Method (~2 pages)
  - Overview: input, output.
  - Method/Algorithm.
- Results (~1 page)
  - Summary of experiments and results (what type of data and validation).
  - YOUR CRITIQUE of the methodology, set-up and validation (what else could have been done?, is it enough to demonstrate the contribution?, is the data biased?, are there non mentioned assumptions?, can it be easily reproduced?)
- Conclusion (~1 page)
  - YOUR PERSONAL CONCLUSION & IDEAS
- References (~1 page)





# **Instructions for the Report**

- Do NOT copy and paste, not even a single phrase
- Use the LATEX template that is on the seminar webpage.
- Available free for Windows, Linux and Mac OS
- Download and install LaTeX distribution
  - Windows: MikTeX
  - Mac: MacTeX
- Download and install LaTeX editor
  - TeXicCenter, TexMaker, TexShop



[Marko Pinteric]





### **Evaluation Criteria**

- Presentation (50%)
  - Understanding (Prepare in advance!)
  - Quality of slides/material
  - Clarity of motivation
  - Clarity of method overview, add intuitive explanations
  - Appropriate use of formulas
  - Personal conclusion
- Report (50%)
  - USE OF OWN WORDS
  - Presentation, language and structure
  - State of the art
  - Personal conclusion





## Finally .....

- Seminar groups are usually heterogeneous.
   So it is normal if you do not understand the details of each presentation.
- DO ASK questions about what is not clear.
   This will not penalize the presenter, they will give you participation points and everybody might learn something from it.
- For detailed feedback after your presentation come to our office.
- The duration of the presentation is **20 min** (strictly). We will ask you to jump to your conclusions if the indicated duration is exceeded.





### **Dates**

Paper list is online

http://campar.in.tum.de/Chair/TeachingSoSe2012MLCVSeminar

- Presentation dates will be in
  - 5 blocks of around 2 hours
  - 19<sup>th</sup> June 17th July
  - Tuesdays between 13.00 15.00/15.30
  - Detailed schedule will be announced soon